

	MEETING NOTICE AND AGENDA		
DATE & TIME:	Friday, February 23, 2018, 8:00 a.m. – 10:00 a.m.		
LOCATION:	City of El Cerrito, Council Chambers 10890 San Pablo Avenue (at Manila Ave) El Cerrito, California (Accessible by AC Transit #72, #72M & #72R)		
1. Call to Orde	r and Self-Introductions. (Cecilia Valdez - Chair)		
	<b>ment.</b> The public is welcome to address the Board on any item that is a the agenda. <i>Please fill out a speaker card and hand it to staff.</i>		
CONSENT CALENDA	<u>NR</u>		
4. Monthly Up	date on WCCTAC Activities. (Attachment; Information Only)		
5. Financial Reports. The reports show the Agency's revenues and expenses for January 2018. (Attachment; Information Only).			
6. Payment of	AR January 26, 2018 Board Meeting. (Attachment; Recommended rove) odate on WCCTAC Activities. (Attachment; Information Only) eports. The reports show the Agency's revenues and expenses for 8. (Attachment; Information Only). Invoices over \$10,000. None Membership of the I-80 Ad Hoc Subcommittee. In December, 2017, C Board approved Resolution 17-10 which formally established the I- ubcommittee. This Resolution revises the membership of that Ad		
the WCCTAO 80 Ad Hoc S Hoc Subcom <i>(Attachmen</i>	Board approved Resolution 17-10 which formally established the I-		
<u>REGULAR AGENDA</u>	<u>ITEMS</u>		
for Senior and Nygaard, have seniors and th	est County Needs Assessment Study for Measure-J Funded Services A People with Disabilities. WCCTAC staff and its consultant, Nelson a completed a draft study examining Measure J funded services for be disabled in West Contra Costa County. This draft is the f almost two years of work with the dedicated support of the West		
	LOCATION: 1. Call to Order 2. Public Common listed or anot listed or anot listed or anot listed or another a		

County Mobility Management Group, the WCCTAC TAC, the WCCTAC Board, and residents of West County. (*Naomi Armenta-Nelson Nygaard and Joanna Pallock-WCCTAC Staff; Recommended Action: Accept study and direct staff on next steps*).

**9.** Subregional Transportation Mitigation Program (STMP) Nexus Study Update: Draft Project List. The study's consultant, Fehr and Peers, prepared a memo and draft STMP project list in cooperation with the WCCTAC TAC. Staff and the consultant are seeking the Board's feedback and guidance on this draft. (Julie Morgan and Francisco Martin-Fehr and Peers and Leah Greenblat-WCCTAC Staff; Attachments; Recommended Action: Review memo and draft project list and provide feedback to staff and consultants)

## STANDING ITEMS

#### 10. Board and Staff Comments.

- a. Board Member Comments, Conference/Meeting Reports (AB 1234 Requirement), and Announcements
- b. Report from CCTA Representatives (Directors Abelson & Butt)
- c. Executive Director's Report

#### 11. General Information Items.

- a. Letters to CCTA Executive Director with January 26, 2018 Summary of Board Actions
- b. Acronym List

## 12. Adjourn. Next meeting is: March 23, 2018 @ 8:00 a.m. in the El Cerrito City Hall Council Chambers, located at 10890 San Pablo Avenue, El Cerrito

- In compliance with the Americans with Disabilities Act of 1990, if you need special assistance to participate in the WCCTAC Board meeting, or if you need a copy of the agenda and/or agenda packet materials in an alternative format, please contact Valerie Jenkins at 510.210.5930 prior to the meeting.
- If you have special transportation requirements and would like to attend the meeting, please call the phone number above at least 48 hours in advance to make arrangements.
- Handouts provided at the meeting are available upon request and may also be viewed at WCCTAC's offices.
- Please refrain from wearing scented products to the meeting, as there may be attendees susceptible to environmental illnesses. Please also put cellular phones on silent mode during the meeting.
- A meeting sign-in sheet will be circulated at the meeting. Sign-in is optional.

#### West Contra Costa Transportation Advisory Committee Board of Directors Meeting Meeting Minutes: January 26, 2018

**MEMBERS PRESENT**: Janet Abelson, Chair (El Cerrito); Cecilia Valdez, Vice-Chair (San Pablo); Roy Swearingen (Pinole); Joe Wallace (AC Transit); Maureen Powers (WestCat); Ada Recinos (Richmond); Chris Kelly (Hercules); John Gioia (Contra Costa County)

**STAFF PRESENT:** John Nemeth, Joanna Pallock, Valerie Jenkins, Leah Greenblat, Coire Reilly, Kris Kokotaylo (Legal Counsel)

ACTIONS LISTED BY: Valerie Jenkins

Meeting Called to Order: 8:13am

Public Comment: N/A

#### **ELECTION OF OFFICERS**

*Item #3*. Election of Officers: (a) CCTA Representative (even year), (b) WCCTAC Chair, (c) WCCTAC Vice-Chair

Action: *Vice-Chair Valdez* nominated *Chair Janet Abelson* as CCTA Representative (even year); seconded by *Director Gioia*; passed unanimously.

*Director Kelly* nominated *Vice-Chair Cecilia Valdez* as WCCTAC Chair; seconded by *Director Gioia*; passed unanimously.

*Director Swearingen* nominated *Director Chris Kelly* as WCCTAC Vice-Chair; seconded by *Director Powers*; passed unanimously.

#### **CONSENT CALENDAR**

Motion by *Director Wallace* to pull item 10; seconded by *Director Swearingen;* motion passed. Motion by *Director Kelly* to accept items 4-9; seconded by *Director Wallace*. Motion passed.

#### Item #4. Minutes of the Board Meeting December 8, 2017

- Item #5. Monthly Update on WCCTAC Activities
- Item #6. Financial Reports for expenses from December 2017
- *Item #7.* Payment of Invoices over \$10,000. *None*
- *Item #8*. Approved Charter for San Pablo Avenue Corridor Project.
- *Item #9.* Approved Resolution of Support for Caltrans Sustainable Transportation Planning Grant for West Contra Costa County Express Bus Implementation Plan.
- *Item #10.* Appointed an Ad Hoc Subcommittee to Facilitate a Performance Evaluation of the Executive Director and to Serve as the Board's Labor Negotiators.

#### **REGULAR AGENDA ITEMS**

ITEM/DISCUSSION	ACTION
<i>Item #10</i> Appoint an Ad Hoc Subcommittee to Facilitate a Performance Evaluation of the Executive Director and to Serve as the Board's Labor Negotiators.	Motion by <i>Director Swearingen</i> to have <i>Directors</i> <i>Valdez, Abelson and Kelly,</i> as the Ad Hoc Subcommittee members to facilitate a performance evaluation of the WCCTAC Executive Director and to serve as the Board's Labor Negotiators; seconded by <i>Director Wallace</i> Motion passed Yes-Abelson, Valdez, Swearingen, Powers, Wallace, Gioia, Kelly, Recinos Noes- None Abstention-None
Item #11 Richmond-San Rafael Bridge Project Update	Information Only Presentation given by Andrew Fremier (Deputy Director of Operations) of the Metropolitan Transportation Commission (MTC) regarding the Richmond-San Rafael Bridge Project.
<i>Item #12</i> Clean Bus Technology and Local Transit Fleets	Item continued to a later date

Meeting Adjourned: 9:40am



**TO:** WCCTAC Board

DATE: February 23, 2018

- FR: John Nemeth, Executive Director
- **RE:** Monthly Update on WCCTAC Activities

#### LimeBikes Arrive in El Cerrito

You may have noticed the bright green and yellow bikes popping up throughout El Cerrito in the last few weeks. These shiny and fun looking vehicles are available using an appbased access code. The concept behind <u>www.limebike.com</u> is that people can access a bike whenever they want by locating the closest one with a smart phone app (LimeBike), can ride the bike for a very small fee, and then return it within the LimeBike zone when done.

This app-based technology can help complete first-mile and last-mile links for many existing and potential transit riders. It can also be enjoyed by anyone with a smart phone who wants to cruise around when they have some extra time or want to get some exercise. Take a look at the link listed above to learn more about how you can hop on a LimeBike. LimeBike is a private company and is running a six-month pilot program in El Cerrito.



#### WCCTAC Accessible Transportation Needs Assessment Study Available

At the February WCCTAC Board meeting, staff will be presenting a summary of the Draft Final West County Needs Assessment Study for Measure J Funded Services for Seniors and People with Disabilities. This \$75,000 study was funded by Measure J. It looks at existing accessible transportation services in West County, makes suggestions for improving those existing services, and also considers possible new services to meet the growing demands of the senior and disabled population.

## Bike to Work Day 2018

Bike to Work Day 2018 is quickly approaching. The annual, regional event promotes bicycling as a viable and fun alternative to driving alone in in a car to commute to your job. Participants are welcomed and encouraged by energizer stations, usually staffed between the hours of 7am-9am, that are located all over the Bay Area. At these volunteer-run stations, they receive tote bags, giveaways, snacks, and more.

This year, the event will take place on **Thursday, May 10**, but there are some other upcoming dates to keep an eye on.

- March 8 Deadline to nominate a Bike Friendly Business: <u>https://bikeeastbay.org/bicycle-friendly-business-award-nominations</u>
- March 8 Bike Commuter of the Year (one per county) nominations open
- March 16 Deadline to submit your Energizer Station location and other Bike to Work Day events
- April 2 Deadline to nominate a Bike Commuter of the Year

More information can be found here: <u>https://511contracosta.org/btwd2018/</u>

#### **Staff Tours West County Bay Trail**

One of the goals of the West County Action Plan is to close gaps in the Bay Trail. To get better familiarized with the trail's current status in West County, staff took a field trip. On an unseasonably warm day, they toured a large portion of the Bay Trail in West County with staff from East Bay Regional Park District and ABAG's Bay Trail staff. Looking at newly completed sections of the trail, as well as seeing and discussing where the gaps and challenges lie, helped staff gain a better understanding of West County's Bay Trail picture.



User: KellyS Printed: 02/12/18 15:10:26 Period 01 - 07 Fiscal Year 2018

# ocount NumberDescrinti

# CITY<sup>or</sup>SAN PABLO

City of New Directions

Account NumberDescription	rDescription	Adopted A	Budget Adjustments	Adjusted	YTD Actual	Variance Encumbered	cumbered	Available <sup>6</sup>	% Avail
<b>0000</b> 772-0000-49999	Non Departmental Transfers Out <i>Transfers Out</i>	0.00 <b>0.00</b>	0.00 <b>0.00</b>	0.00 <b>0.00</b>	1,242.91 <b>1,242.91</b>	-1,242.91 -1,242.91	0.00 <b>0.00</b>	-1,242.91 -1,242.91	0.00 <b>0.00</b>
0000	Expense Non Departmental	0.00	00.0	0.00	1,242.91 1,242.91	-1,242.91 -1,242.91	0.00 0.00	-1,242.91 -1,242.91	0.00
<b>7700</b> 770-7700-41000 770-7700-41200	WCCTAC Operations Salary PFRS Refirement	0.00	409,948.00 0.00	409,948.00 0.00	166,938.28 35 442 77	243,009.72 -35 442 77	0.00	243,009.72 -35 442 77	59.28 0.00
770-7700-41310	Medical Insurance	0.00	0.00	00.0	30,766.18	-30,766.18	0.00	-30,766.18	0.00
770-7700-41400	reuree rheaturcare Dental	0.00	0.00	0.00	2,292.15	-2,292.15	0.00	-2,292.15	0.00
770-7700-41500	Vision	0.00	0.00	0.00	2,665.00	-2,665.00	0.00	-2,665.00	0.00
770-7700-41900	L1D Insurance Medicare	0.00	0.00	00.0	1,452.00 2,407.26	-1,422.00 -2,407.26	0.00	-1,422.00 -2,407.26	0.00
770-7700-41901	Other Insurances	0.00	0.00	0.00	4,168.50	-4,168.50	0.00	-4,168.50	0.00
770-7700-41904	Life Insurance	0.00	0.00	0.00	409.21	-409.21	0.00	-409.21	0.00
770-7700-41911	Liability Insurance	0.00	4,388.00	4,388.00	3,641.38	746.62	0.00	746.62	17.02
	Salary and Benefits	0.00	414,336.00	414,336.00	251,139.55	163,196.45	0.00	163,196.45	39.39
770-7700-43500	Office Supplies	0.00	4,000.00	4,000.00	1,836.72	2,163.28	0.00	2,163.28	54.08
770-7700-43501	Postage	0.00	2,200.00	2,200.00	897.01	1,302.99	0.00	1,302.99	59.23
770-7700-43520 770-7700-43530	CoptesPrintingShippingXerox Office Furn & Equipmt	0.00	3,800.00 1,250.00	3,800.00 1,250.00	1,845.39 0.00	1,954.61 1,250.00	0.00	1,954.61 1,250.00	51.44 100.00
770-7700-43600	(\$5000 Professional Services	0.00	54,300.00	54.300.00	29.424.66	24.875.34	0.00	24.875.34	45.81
770-7700-43900	RentBuilding	0.00	18,000.00	18,000.00	13,171.59	4,828.41	0.00	4,828.41	26.82
770-7700-44000	Special Department Expenses	0.00	10,000.00 5 200.00	10,000.00	42.56	9,957.44 2 510 24	0.00	9,957.44 2 5 10 24	99.57 67.69
070++-00010-0010	Service and Supplies	0.00	98,750.00	98,750.00	48,898.69	49,851.31	0.00	49,851.31	50.48
7700	Expense WCCTAC Operations	0.00	513,086.00 513,086.00	513,086.00 513,086.00	300,038.24 300,038.24	213,047.76 213,047.76	0.00	213,047.76 213,047.76	41.52 41.52

Account NumberDescription	erDescription	Adopted	Budget Adjustments	Adjusted	YTD Actual	Variance Encumbered	umbered	Available	% Avail
<b>7720</b> 772-7720-41000 772-7720-41310 772-7720-41310 772-7720-41800 772-7720-41900 772-7720-41901 772-7720-41901 772-7720-41901	WCCTAC TDM Salary PERS Retirement Medical Insurance Dental Insurance LTD Insurance Medicare Other Insurances Life Insurances Life Insurance Salary and Benefits	0.00 0.00 0.00 0.00 0.00 0.00 0.00 0.0	345,175.00 0.00 0.00 0.00 0.00 0.00 0.00 4,338.00 4,338.00 349,513.00	345,175.00 0.00 0.00 0.00 0.00 0.00 0.00 4,338.00 349,513.00	104,466.97 32,503.25 22,919.48 1,738.77 624.42 1,488.52 4,168.49 172.19 3,641.38 3,641.38	240,708.03 -32,503.25 -22,919.48 -1,738.77 -624.42 -1,488.52 -4,168.49 -172.19 66.62 <b>177,789.53</b>	0.00 0.00 0.00 0.00 0.00 0.00 0.00 0.0	240,708.03 -32,503.25 -22,919.48 -1,738.77 -624.42 -1,488.52 -4,168.49 -172.19 696.62 <b>177,789.53</b>	69.74 0.00 0.00 0.00 0.00 0.00 0.00 0.00 0
772-7720-43500 772-7720-43501 772-7720-43502 772-7720-43520 772-7720-43600 772-7720-43900 772-7720-44320	Office Supplies TDM Postage TDM Postage CopiesPrintingShippingXerox Professional Services RentBuilding Special Department Expenses TravelTraining Staff <i>Service and Supplies</i>	0.00 0.00 0.00 0.00 0.00 0.00 0.00 0.0	1,000.00 0.00 1,500.00 12,642.00 45,384.00 24,200.00 72,876.00 1,500.00 1,500.00	1,000.00 0.00 1,500.00 12,642.00 45,384.00 24,200.00 72,876.00 1,500.00 <b>159,102.00</b>	618.76 152.61 0.00 4,397.81 28,786.67 13,086.63 71,261.71 2,175.87 2,175.87 <b>120,480.06</b>	381.24 -152.61 1,500.00 8,244.19 16,597.33 11,113.37 1,614.29 -675.87 <b>38,621.94</b>	0.00 0.00 0.00 0.00 0.00 0.00 0.00 0.0	381.24 -152.61 1,500.00 8,244.19 16,597.33 11,113.37 1,614.29 -675.87 <b>38,621.94</b>	38.12 0.00 65.21 36.57 2.22 24.27
7720	Expense WCCTAC TDM	0.00 0.00	508,615.00 508,615.00	508,615.00 508,615.00	292,203.53 292,203.53	216,411.47 216,411.47	0.00 0.00	216,411.47 216,411.47	42.55 42.55
<b>7730</b> 773-7730-41000	STMP Salary Salary and Benefits	0.00 <b>0.00</b>	50,000.00 <b>50,000.00</b>	50,000.00 <b>50,000.00</b>	0.00 <b>0.00</b>	50,000.00 <b>50,000.00</b>	0.00 <b>0.00</b>	50,000.00 <b>50,000.00</b>	100.00 <b>100.00</b>
773-7730-43600 773-7730-44000	Professional Services Special Department Expense <i>Service and Supplies</i>	0.00 0.00 <b>0.00</b>	225,000.00 2,600,000.00 <b>2,825,000.00</b>	225,000.00 2,600,000.00 <b>2,825,000.00</b>	0.00 158,149.84 <b>158,149.84</b>	225,000.00 2,441,850.16 <b>2,666,850.16</b>	0.00 0.00 <b>0.00</b>	225,000.00 2,441,850.16 <b>2,666,850.16</b>	100.00 93.92 <b>94.40</b>
7730	Expense STMP	0.00 0.00	2,875,000.00 2,875,000.00	2,875,000.00 2,875,000.00	158,149.84 158,149.84	2,716,850.16 2,716,850.16	0.0 0.0	2,716,850.16 2,716,850.16	94.50 94.50
<b>7740</b> 774-7740-43500 774-7740-43600 774-7740-44000	WCCTAC Special Projects Office Supplies Professional Services Special Department Expense Service and Supplies	0.00 0.00 <b>0.00</b>	0.00 0.00 68,000.00 68,000.00	0.00 0.00 68,000.00 <b>68,000.00</b>	99.60 2,910.00 <b>3,009.60</b>	-99.60 -2,910.00 68,000.00 <b>64,990.40</b>	0.00 0.00 <b>0.00</b>	-99.60 -2,910.00 6 <b>4,990.40</b>	0.00 0.00 100.00 <b>95.57</b>
7740	Expense WCCTAC Special Projects	0.00 0.00	68,000.00 68,000.00	68,000.00 68,000.00	3,009.60 3,009.60	64,990.40 64,990.40	0.00 0.00	64,990.40 64,990.40	95.57 95.57
Expense Total		0.00	0.00	3,964,701.00	754,644.12	3,210,056.88	0.00	3,210,056.88	0.8097

GL - Monthly Budget Report (02/12/2018 - 3:10 PM)

5-2

Page 2

## WEST CONTRA COSTA TRANSPORTATION ADVISORY COMMITTEE RESOLUTION NO. 18-02

## **RESOLUTION REVISING THE MEMBERSHIP OF THE I-80 HOV LANE** *AD HOC* ADVISORY SUBCOMMITTEE

**WHEREAS**, the Board of Directors of the West Contra Costa Transportation Advisory Committee ("WCCTAC") adopted Resolution No. 17-10 to form an *ad hoc* advisory subcommittee on December 8, 2017 to consider possible solutions to improve the performance of the I-80 HOV lanes (the "I-80 *ad hoc* advisory subcommittee"); and

**WHEREAS**, the I-80 *ad hoc* advisory subcommittee currently consists of the following members of the Board of Directors of WCCTAC: Janet Abelson, Maureen Powers, Chris Kelly, Ada Recinos, and Joe Wallace; and

WHEREAS, Director Cecilia Valdez was recently appointed as Chair of WCCTAC; and

**WHEREAS**, the Board of Directors desires to have the Chair of WCCTAC serve as a member of the I-80 *ad hoc* advisory subcommittee; and

WHEREAS, Director Powers is unavailable to attend upcoming I-80 *ad hoc* advisory subcommittee meetings; and

**WHEREAS**, the Board of Directors desires to revise the membership of the I-80 *ad hoc* advisory subcommittee to appoint Chair Valdez and remove Director Powers.

**NOW, THEREFORE, BE IT RESOLVED** that the Board of Directors of the West Contra Costa Transportation Advisory Committee:

1. Hereby removes Directors Powers from the I-80 *ad hoc* advisory subcommittee and adds Chair Valdez to the I-80 *ad hoc* advisory subcommittee; and

2. The remaining provisions of Resolution No. 17-10 remain unchanged.

The foregoing Resolution was adopted by the WCCTAC Board at a regular meeting on \_\_\_\_\_, 2018 by the following vote:

AYES:

NOES:

ABSTAIN:

ABSENT:

By:\_\_\_

Cecilia Valdez, Chair

Attest:

John Nemeth, Executive Director

Approved as to Form:

Kristopher J. Kokotaylo, General Counsel 2927920.1



RE:	Draft Final West County Needs Assessment Study f Services for Senior and People with Disabilities.	or Meas	sure-J Funded
FR:	Joanna Pallock, Project Manager		
то:	WCCTAC Board	DATE:	February 23, 2018

#### **REQUESTED ACTION**

Accept the enclosed Draft Final West County Needs Assessment Study for Measure-J Funded Services for Seniors and People with Disabilities and provide feedback on the next steps for staff.

#### **BACKGROUND AND DISCUSSION**

Measure J's Expenditure Plan sets aside funds in Programs 15 and 20b for *Transportation for Seniors and People with Disabilities.* The agencies in West County receiving these funds include: WestCAT, East Bay Paratransit (a consortium of BART and AC Transit), and the cities San Pablo, Richmond, and El Cerrito.

Since 2015, recipients of these Measure J funds and interested non-profit service providers (collectively known as the West County Mobility Management Group), have been meeting regularly to discuss ways to enhance service in West County. The possibility of new funds under Measure X, plus the desire to improve existing service, led to a request by the Group and WCCTAC staff to fund a Study.

In June 2016, the WCCTAC Board directed staff to use approximately \$26,000 of WCCTAC's Measure J 20b program funds and an additional \$49,000 from Measure J Program 28b (Subregional Transportation Needs) funds, to conduct the study. The purpose of the study was to evaluate the functionality of existing Measure J funded senior and disabled services in West County and to explore opportunities for improvement.

#### Study Highlights

The Study's Executive Summary lists Major Transportation Needs and Gaps on page 8. At the February WCCTAC Board meeting, the consultant will review some of the key conclusions and issues explored in the Study, including:

- Travel Training Options
- Getting to Medical Appointments and Same Day Trips
- Outreach to Senior and Disabled Residents
- Richmond's R-Transit Program and Its Challenges

- Improved Coordination between all West County Providers
- Ride-hailing services

## Next Steps

Staff is requesting that the Board accept the Study conclusions. Staff is also seeking feedback and directions on some of the short term and longer term strategies proposed by the Study. Prior to launching any new efforts or initiatives, staff proposes to return to the Board to seek its concurrence.

## Attachments:

The two attached documents comprise the *Draft Final West County Needs Assessment Study for Measure-J Funded Services for Seniors and People with Disabilities*. They include:

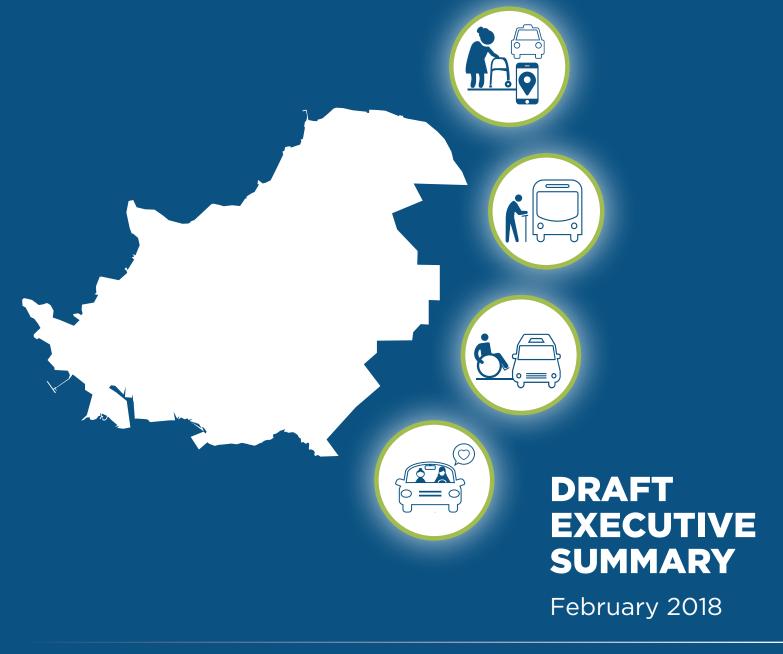
- a) Executive Summary February 2018
- b) Draft Final West County Needs Assessment Study for Measure-J Funded Services for Senior and People with Disabilities February 2018

A separate handout of the Study's Appendix will be available on the day of the Board meeting.



# **Needs Assessment Study**

of West County Measure J-Funded Services for Seniors and People with Disabilities



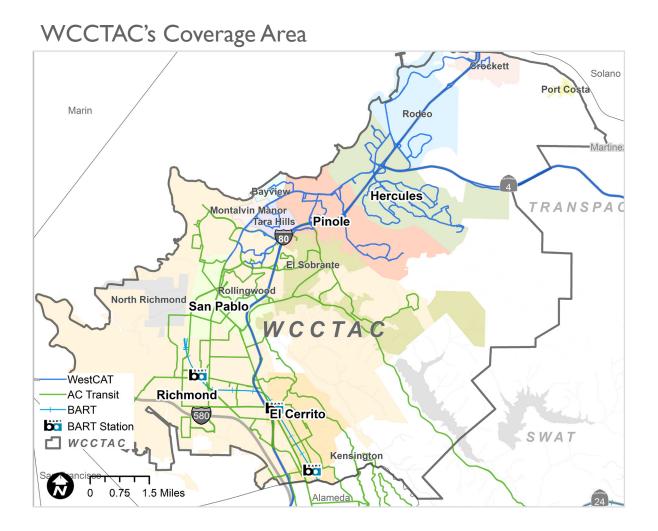
Prepared by



## **Study Purpose**

## To evaluate existing West County paratransit programs funded by Measure J

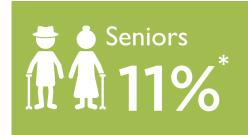
and determine potential enhancements, improved coordination, and possible new services to better meet the changing needs of the area's senior and disabled residents



## Measure J was approved by 71% of Contra Costa voters in 2004

MEASURE J provides vital transportation services to Western Contra Costa County seniors and people with disabilities.

The two service populations overlap some seniors are also disabled



and

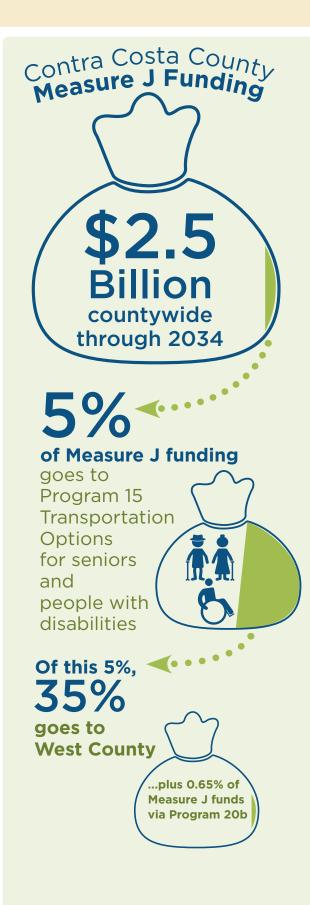


\* Of WCCTAC jurisdictions' total population

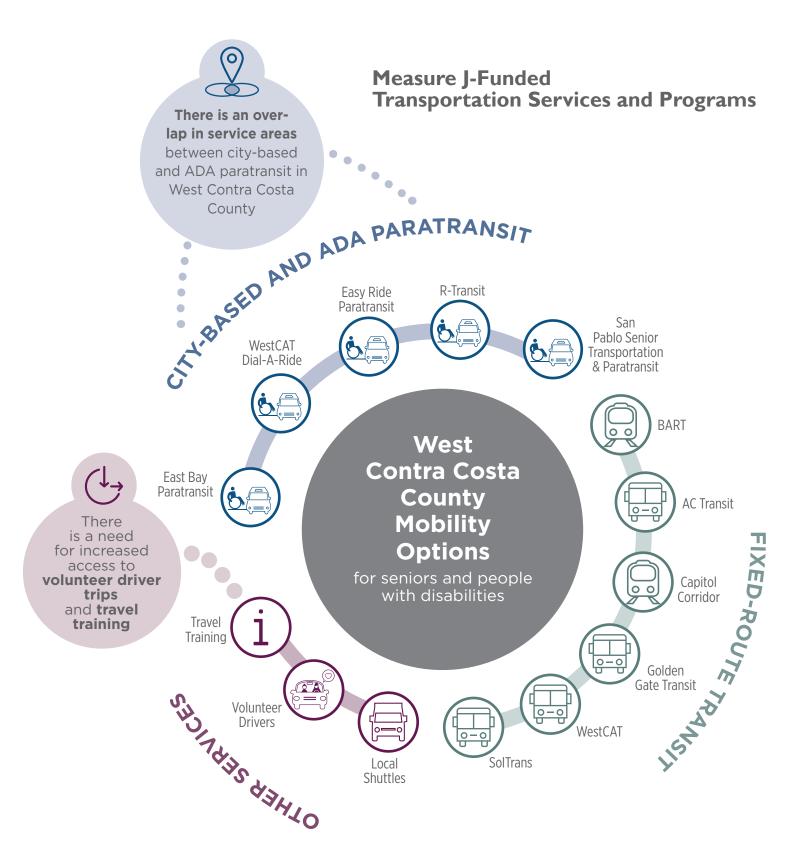
# in Existing Conditions

## **Funding Landscape**

The Expenditure Plan allocates 5% of Measure J to Transportation for Seniors and People with Disabilities countywide through Program 15. Of this 5%, 35% is allocated to West Contra Costa service providers. Additionally, Program 20b (a Subregional Program) allocates 0.65% to West Contra Costa for Additional Transportation for Seniors and People with Disabilities. Program 20b funds are approved by WCCTAC and can be used for such non-ADA services as shuttles. sedan/taxi service, fare subsidies, and/or other supplemental services beyond the ADA service. However, ADA service does qualify, and 20b can be used to expand the same "base" program expenditures that Program 15 is used for. Currently, the Measure J transportation programs are in fact using 20b funds as part of the same pool as Program 15 funds.

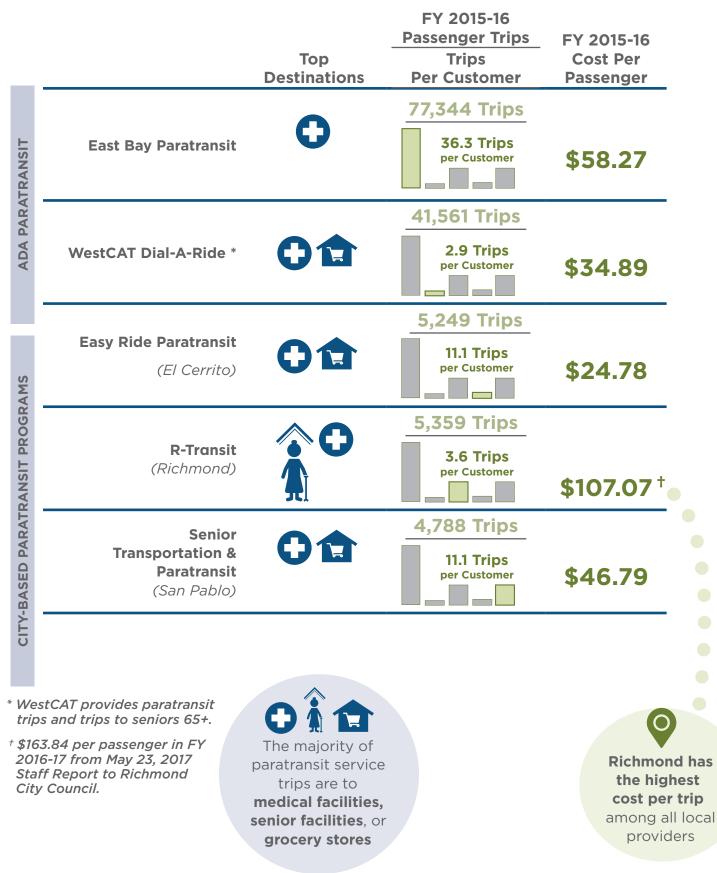








## Measure J-Funded Paratransit Services in West Contra Costa



# <sup>oo</sup> **Public Participation**





These groups shaped a collective understanding of the transportation needs of the region's seniors and people with disabilities:

- Cities of El Cerrito, San Pablo, and Richmond
- ADA Paratransit providers East Bay Paratransit and WestCAT
- **Non-profits** Mobility Matters and the Center for Independent Living
- The District I Board of Supervisors
- **Seniors at Centers** in the Cities of Richmond, San Pablo, Hercules, Pinole, and North Richmond
- Seniors and people with disabilities at Community Centers in El Cerrito and Kensington
- Other constituents through an **online survey**



## **Most Significant Transportation Needs**

of Seniors and People with Disabilities in West Contra Costa County



**Travel Training Services**. There is a need and desire for more of these services, both to mitigate the trend toward driving in advanced age and to educate seniors and people with disabilities on how to use existing services and internet-based mobility information.



**Medical appointments** are the most difficult for seniors and people with disabilities to access. This need was exacerbated by the closure of Doctors Medical Center and the subsequent need to access services outside West County.



**Same-day, evening, and weekend trip** needs are not being met. There is currently no reliable source of same-day transportation for seniors and people with disabilities who cannot access public transit.



**Outreach.** A potentially large group of eligible but uncertified seniors and people with disabilities suggests a need for a more robust outreach program.



**Richmond's R-Transit** struggles to serve its customers, including assigned unincorporated areas. The program has low trip numbers and a high cost per trip.



**Improved coordination** between paratransit providers is a stakeholder priority. Transfers between ADA Paratransit, city-based services, and other service areas can be costly, time-consuming, difficult to arrange, and raise concerns about passenger safety.



**Ride-hailing services** are a newer option that constituents are interested in incorporating into the available services. These types of services include Uber, Lyft, and taxi services.





Over the last decade, several studies identified needs and proposals for senior and disabled mobility programs, both in Contra Costa specifically and across the Bay Area. Prior studies highlight these additional needs:





**Enhance existing fixed-route transit services** to better serve seniors and people with disabilities



Enhance and supplement traditional paratransit services



**Implement and/or expand non-traditional paratransit services** that can improve independence and quality of life







## Better Coordination of West County Non-ADA Services



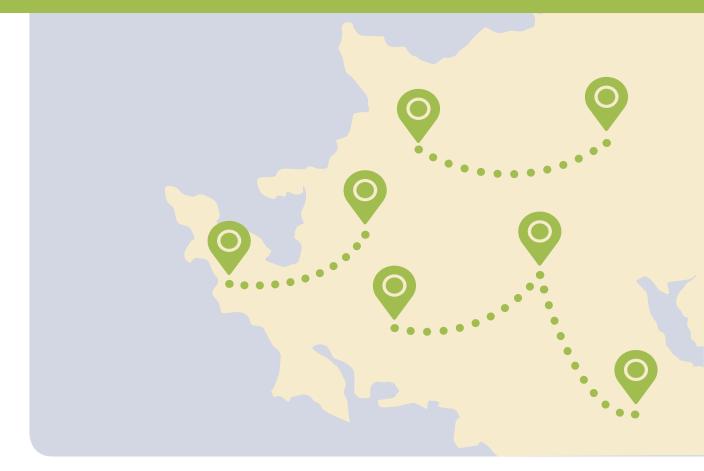
## To create better communication between transportation service providers,

WCCTAC should expand existing West County Mobility Management Group to improve service coordination amongst providers.

Short-Term Strategies



## **Improve City of Richmond Program**



Work with City of Richmond program to look at alternative service options.





## **Create a Travel Orientation Program**



**Travel orientation,** also known as transit orientation, is less formal and involved than traditional travel training and explains transportation systems by sharing information about trip planning, schedules, maps, fare systems, mobility devices, new mobility services, and benefits and services. It may be conducted in a group or one-on-one.

Short-Term Strategies



## Investigate Role of Ride-Hailing Concierge Service



**Ride-hailing concierge platforms** enable program sponsors to provide ride-hailing trips (on Lyft and Uber) to individuals *without smartphones*, and offer organizations the opportunity to manage and pay for rides for their customers and clients. The implementation process for a ride-hailing concierge can be fast. The time consuming components involve identifying funding and staffing, and preparing West County's existing mobility managers (e.g. municipal travel trainers) for training partners and individuals on the program.





## Expand Volunteer Driver Program in West County



**Volunteer driver programs** are defined by Easter Seals Project Action (ESPA) as a "network of volunteers that provides one-way, roundtrip, and multi-stop rides. These programs are provided free of charge, on a donation basis, through membership dues, or at a minimal cost, and typically have an eligibility process and advance reservation requirements." There are two models of volunteer driver programs that are being recommended to supplement Mobility Matters' program in West Contra Costa County: a traditional model—currently served by Mobility Matters—and a TRIP model which is a self-directed volunteer recruitment model.





## Establish a Comprehensive West County Mobility Management Program

## Low-income Households, Individuals with Disabilities, Seniors



## A West County Mobility Management Program

could take steps toward implementing a centralized call center, allowing consumers to call one number to get information and service from a variety of transportation options. West County can provide an example for Contra Costa County, as they explore countywide mobility management efforts.

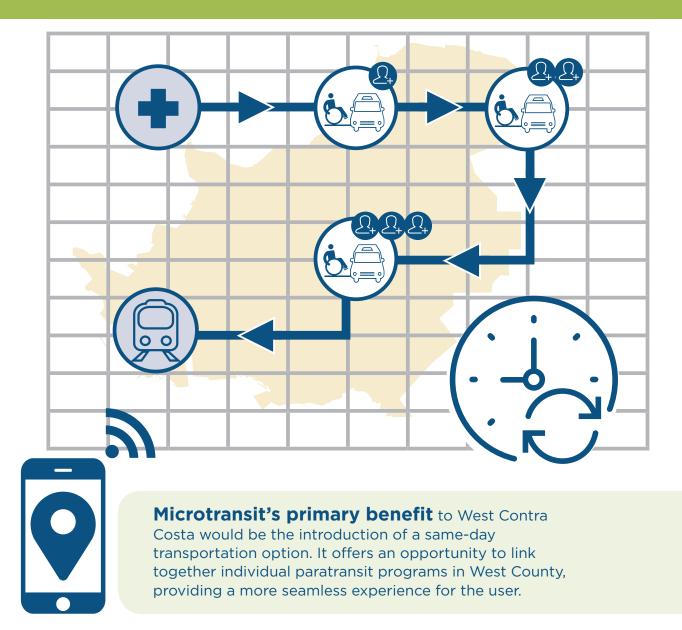
A longer-term vision might provide more extensive mobility management, such as a brokerage and one call/one click service for West County, or all of Contra Costa County.







## Explore Investing in Microtransit Platform for Same-Day Trips

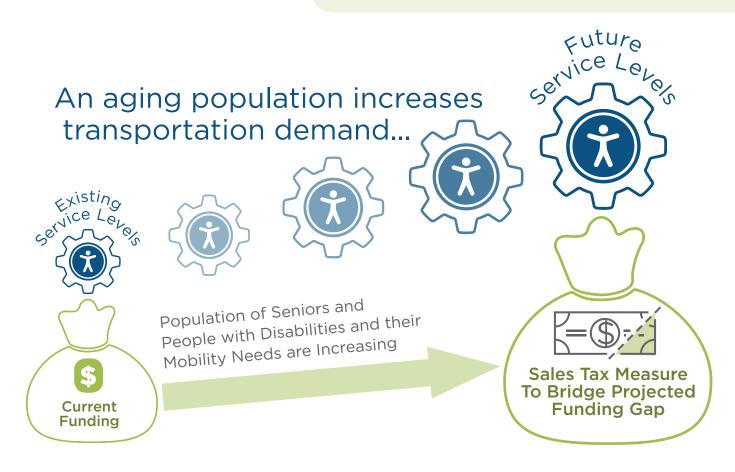


Long-Term Strategies



Support Increase in Available Funding for Transportation for Seniors and People with Disabilities

**A future ballot initiative,** similar to the 2016 Measure X Sales Tax Measure, could increase funding for seniors and people with disabilities.





## One of the biggest challenges West County

faces moving forward is meeting the growing needs of the senior and disabled population.



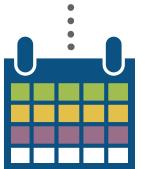
## Coordinate to Keep the Momentum

This Plan fostered increased collaboration between the region's ADA and city-based paratransit providers and non-profits by way of regular West County Mobility Management Group meetings. It will be reviewed by the WCCTAC Board of Directors in February 2018. In the immediate near-term, throughout the first half of 2018, WCCTAC and the West County Mobility Management Group should reach a decision on key short-term strategies to implement in the next one to two years, and further assign responsibilities for implementation.



## Implement Key Short-Term Strategies

In the one to two years after this Plan's completion, WCCTAC should provide leadership to its fund recipients in ensuring key plan outcomes move forward.



## Plan and Commit to Prioritized Long-Term Strategies

WCCTAC should support Contra Costa County leadership in committing to its top long-term strategies to improve mobility for seniors and people with disabilities. This may involve strategic coordination on developing a new funding program as well as making adjustments or improvements to implemented short-term strategies.





## For more information, contact:

Joanna Pallock WCCTAC Project Manager (510) 210-5934 jpallock@wcctac.org

Prepared by





## **Needs Assessment Study**

of West County Measure J-Funded Services for Seniors and People with Disabilities



Prepared by





## **Table of Contents**

#### Page

Chapter 1 Introduction Purpose of Study Local Context Funding Summary of Prior and Current Studies	1-1 1-2 1-3
Chapter 2 Existing Conditions	
Background	
Description of Services	2-1
Summary of Findings	
Key Findings	2-20
Chapter 3 Outcomes from Public Participation and Outreach Efforts	
Stakeholder Interview Summary	3-1
Outreach Meeting Summary	3-2
Survey Results	
Key Findings	3-11
Chapter 4 Transportation Needs and Gaps	4-1
Areawide Mobility Needs	4-2
City-Based and Unincorporated Areas Needs	
Programmatic/Administrative Needs	4-4
Chapter 5 Strategies	5-1
Short-Term Strategies	5-2
Long-Term Strategies	
Cost Implications	5-11
Chapter 6 Next Steps	6-1

- Appendix A: Glossary
- Appendix B: List of Prior Studies
- Appendix C: Outreach Survey
- Appendix D: Outreach Flyer
- Appendix E: Outreach PPT
- Appendix F: Stakeholder Interview Summary
- Appendix G: Stakeholder Comments Received on Draft Report



## **Table of Figures**

	P	age
Figure 1-1	Map of Study Area	1-2
Figure 1-2	Demographics of West Contra Costa County's Cities and Major Unincorporated Areas	1-3
Figure 1-3	Measure J FY 2015-2016 Funding as a Percentage of Total Funds by Operator for Paratransit Services in West Contra Costa County	1-4
Figure 1-4	Projected Program 15 and Program 20b Funding in FY 2015-2016 and FY 2017-2018	1-5
Figure 2-1	Number of Passenger Trips by Service within West Contra Costa County (FY15-16)	2-2
Figure 2-2	Summary of ADA-Mandated Paratransit Programs in West Contra Costa County	2-4
Figure 2-3	Summary of West Contra Costa County City-Based Paratransit Programs	2-6
Figure 2-4	Summary of Fixed-Route Transit in West Contra Costa County	2-8
Figure 2-5	East Bay Paratransit Trip Purpose	.2-13
Figure 2-6	Top 10 Destinations of West Contra Costa Paratransit Passengers by Program Operator	.2-14
Figure 2-7	Percent of Top Ten Destinations by Facility Type	.2-15
Figure 2-8	Paratransit Passenger Trips vs. Active Users in West Contra Costa County	.2-17
Figure 2-9	FY 14-15 On-time Performance Rates of Paratransit Providers in West Contra Costa County	.2-18
Figure 2-10	Cost per Trip of Paratransit Services in West Contra Costa County	.2-19
Figure 3-1 Figure 3-2	WCCTAC Needs Assessment Stakeholder Interview Basic Information List of Outreach Meetings and Locations	
Figure 3-3	Feedback from Outreach Meetings	
Figure 3-4	Which modes of transportation did you use TODAY?	
Figure 3-5	Which modes of transportation do you USUALLY use?	
Figure 3-6	What is the purpose of your most frequent travels?	
Figure 3-7	Which of these destinations are most difficult for you to get to?	
Figure 3-8	Where do you receive the majority of your care?	
Figure 3-9	Where do you live?	
Figure 3-10	What transportation services do you need that you do not currently receive?	
Figure 5-1	Concierge Fees for Third Party Platforms	5-7
Figure 5-2	Estimated Annual Costs for Concierge Options	5-1
Figure 5-3	Cost Implications for Short and Long Term Strategies	5-11

# Chapter 1 INTRODUCTION

### **PURPOSE OF STUDY**

The West Contra Costa Transportation Advisory Committee (WCCTAC) initiated this study in 2016 and selected Nelson/Nygaard Consulting to conduct the study. The purpose of this study is to evaluate existing West County paratransit programs funded by Measure J and determine potential enhancements, improved coordination, and possible new services to better meet the changing needs of the area's senior and disabled residents.

With a variety of economic factors challenging Bay Area communities, WCCTAC is taking an important step to determine the best way to allocate its local sales tax revenue to services for seniors and people with disabilities. Through the Measure J Transportation Expenditure Plan, the Contra Costa Transportation Authority (CCTA) Authority's Measure J program, WCCTAC currently funds mobility programs for El Cerrito, Richmond, San Pablo; and the transit operators AC Transit, BART, and WestCAT.

The key objectives of this study are to:

- Review Measure-J funded, 5310-funded, Lifeline grant-funded, and local nonprofit existing programs to determine the most effective way to spend current and future Measure J funding (including for ADA and non-ADA services)
- Propose short- and long-term strategies to cover identified gaps
- Identify future funding sources for implementation of recommended strategies



### LOCAL CONTEXT

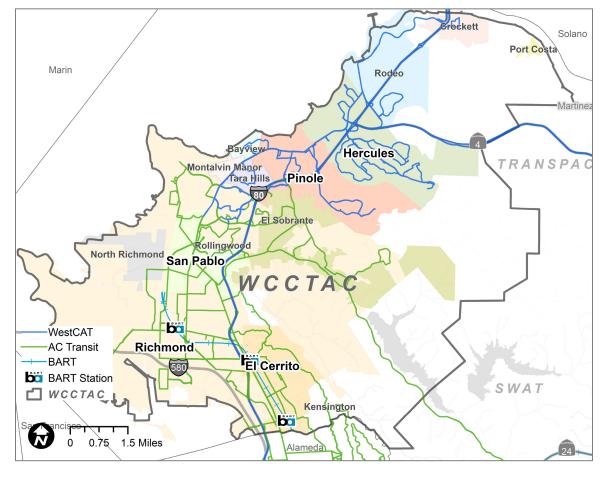
WCCTAC is one of four Regional Transportation Planning Committees (RTPCs) in Contra Costa County. The Committee represents the western-most region of Contra Costa County, which is comprised primarily of five cities and several unincorporated areas (Figure 1-1).

These five cities include El Cerrito, Hercules, Pinole, Richmond, and San Pablo. The following unincorporated areas are represented by Municipal Advisory Councils:

- East Richmond Heights Municipal Advisory Council (recently formed)
- El Sobrante Municipal Advisory Council
- Kensington Municipal Advisory Council
- North Richmond Municipal Advisory Council

The other unincorporated areas are:

- Bayview
   Montalvin Manor
  - Crockett Port Costa
- Rollingwood
- Tara Hills
- Rodeo
- Tormey



#### Figure 1-1 Map of Study Area



City/Municipality	Total Population	Percent 65 and Over	Percent Disabled
Crockett*	3,103	16.4%	9.3%
El Cerrito	24,646	19.2%	9.4%
El Sobrante*	12,963	11.8%	15.5%
Hercules	25,011	14.0%	8.5%
Kensington*	5,602	24.7%	9.9%
North Richmond*	4,039	6.4%	12.1%
Pinole	19,040	18.3%	14.2%
Richmond	108,303	12.0%	12.6%
Rodeo*	9,798	13.4%	14.0%
San Pablo	30,536	10.1%	12.6%

#### Figure 1-2 Demographics of West Contra Costa County's Cities and Major Unincorporated Areas<sup>1</sup>

\* Unincorporated Area

The City of Richmond is by far the largest municipality, with over 100,000 residents, while Crockett is the smallest, with a population of about 3,000. The unincorporated area of Kensington has the largest senior population (65 and over) per capita, representing over 24 percent of its total population, and the unincorporated area of El Sobrante has the largest disabled populations, represented over 15 percent of its total population (Figure 1-2). To determine disability, the American Community Survey asks questions regarding hearing or visual impairments, cognitive difficulties, difficulty walking or climbing stairs, difficulty dressing or bathing, and difficulty doing errands alone.<sup>2</sup>

#### **FUNDING**

In November 2004, Contra Costa County voters approved Measure J with a 71% vote. The measure provided for the continuation of the county's half-cent transportation sales tax for 25 more years beyond the original expiration date of 2009. As with Measure C (the original 1988 transportation sales tax measure), the tax revenues are used to fund a voter-approved Expenditure Plan of transportation programs and projects. Measure J provides approximately \$2.7 billion (escalated) countywide for local transportation projects and programs through the year 2034.

The Expenditure Plan allocates 5% of Measure J to Transportation for Seniors and People with Disabilities countywide through Program 15. Of this 5%, 35% is allocated to West Contra Costa service providers. Additionally, Program 20b (a Subregional Program) allocates 0.65% to West Contra Costa for Additional Transportation for

<sup>&</sup>lt;sup>1</sup> 2012-2016 American Community Survey 5-Year Estimates

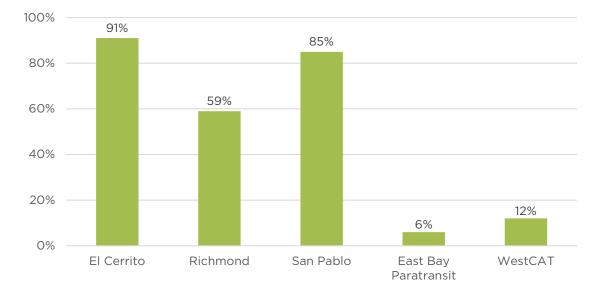
<sup>&</sup>lt;sup>2</sup> American Community Survey. https://www.census.gov/acs/www/about/why-we-ask-each-question/disability/



Seniors and People with Disabilities. Program 20b funds are approved by WCCTAC and can be used for such non-ADA services as shuttles, sedan/taxi service, fare subsidies, and/or other supplemental services beyond the ADA service. However, ADA service does qualify, and 20b can be used to expand the same "base" program expenditures that Program 15 is used for. Currently, the Measure J transportation programs are in fact using 20b funds as part of the same pool as Program 15 funds.

Program 15 funds are allocated by CCTA to the Measure J-approved transportation providers based on percentage allocations determined in the previous Measure C.

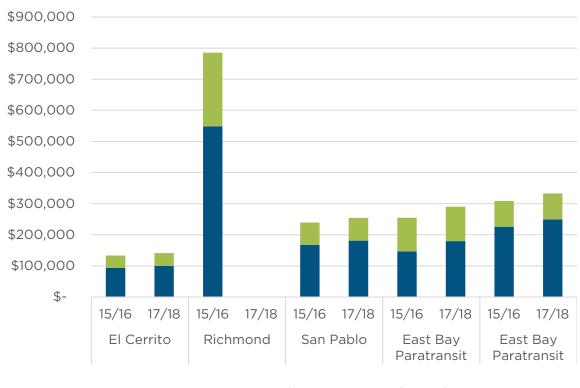
Measure- J funding comprises a significant amount of the total funding of cityoperated paratransit services in West Contra Costa County. In fiscal year (FY) 2015-2016, over 91 percent of El Cerrito's paratransit service, 85 percent of San Pablo's service, and 59 percent of Richmond's service are funded with Measure J funds.<sup>3</sup> As a percentage of their total revenue, regional ADA paratransit service providers receive significantly less funding from the taxes generated through the voter-approved measure. Only 12 percent of WestCAT's total revenue for dial-a-ride is funded through Measure J, and East Bay Paratransit receives around six percent of its funding for West Contra Costa County service from the Measure (Figure 1-3).



#### Figure 1-3 Measure J FY 2015-2016 Funding as a Percentage of Total Funds by Operator for Paratransit Services in West Contra Costa County

<sup>&</sup>lt;sup>3</sup> The vast majority of our data compiled for this report is from FY 2015-2016. For consistency's sake, this is the baseline data presented throughout the document.





## Figure 1-4 Projected Program 15 and Program 20b Funding in FY 2015-2016 and FY 2017-2018<sup>4</sup>

Program 15 Funds Program 20b Funds

<sup>&</sup>lt;sup>4</sup> FY 2016-2017 not available.



In FY 2015-16, Measure-J was projected to bring in over \$1.7 million for transportation for seniors and people with disabilities. Richmond did not submit an application for FY 2017-18 Measure J funding so current funding is suspended. Without the allocation of Richmond's funding, at this time, Measure-J is projected to bring in just over \$1 million in FY 2017-18.

Measure X would have increased the sales tax 0.5 percent for 30 years to fund transportation improvements, essentially doubling the current funding. Among the programs included in the expenditure plan were funds for enhancing bus/transit. This covers seniors and people with disabilities, which would have received 4% of the funding (in addition to the 5% currently received from Measure J). Accordingly current funding would have increased approximately 80%. Measure X was projected to provide \$2.9 billion total of local funding over 30 years.

#### **SUMMARY OF PRIOR AND CURRENT STUDIES**

As a first step in the Study, the Nelson\Nygaard consultant team did a review of existing studies, audits, and planning documents with regards to paratransit and senior mobility services in Contra Costa County and the Bay Area region. The complete list of studies follows:

- Internal Audit of Paratransit Operations, City of Richmond, 2008
- Transit Sustainability Project, Metropolitan Transportation Commission (MTC), 2012
- Coordinated Public Transit Human Services Transportation Plan, Metropolitan Transportation Commission (MTC), 2013
- Contra Costa County Mobility Management Plan, Central Contra Costa Transportation Authority (CCCTA), 2013
- San Pablo Paratransit Study, City of San Pablo, 2013
- Bay Area Mobility Management Roadmap Study (Draft), Metropolitan Transportation Commission (MTC), 2016
- Measure X Transportation Expenditure Plan (TEP), Contra Costa Transportation Authority (CCTA), 2016
- White Paper on Accessible Transportation, Contra Costa County, 2017
- Draft Coordinated Public Transit Human Services Transportation Plan Update, Metropolitan Transportation Commission (MTC), 2017
- First Mile/Last Mile Transportation Strategic Plan, City of Richmond, in process (being prepared by Nelson/Nygaard)

Common needs and proposed solutions from these studies include improving coordination, regulation, training programs, and oversight of paratransit services; enhancing existing fixed-route transit services to better serve seniors and people with disabilities; enhancing traditional paratransit services; and implementing and/or expanding non-traditional paratransit services that can improve independence and quality-of-life.

"Coordination" is a term that is used frequently in discussions of transportation for seniors and people with disabilities, and is sometimes used inter-changeably with



mobility management. The National Center for Mobility Management states that "Coordinated transportation services are achieved when multiple entities work together in delivering one or more components of a transportation service so they can increase their capacity to provide trips. Coordination activities can range from sharing passenger trips and vehicles to collaborating on facilities, training, purchasing, or maintenance. Fully coordinated services may evolve into an integrated brokerage in which one entity schedules and collects payment for trips performed by several providers or into full consolidation of several transportation services under one agency."<sup>5</sup> When discussing and/or planning coordination activities, it is necessary to be explicit about what that means.

Other needs and solutions that appeared more than once in the prior studies include the need for additional funding, sub-regional or regional mobility management, focus on medical trips, travel training, same-day service (possibly through taxis or similar services), senior-friendly shuttles, and volunteer driver programs.

One of the most recent studies, the *MTC Draft Coordinated Public Transit - Human Services Transportation Plan Update*, was just released for public review in January 2018 and advocates for the accessibility of shared mobility solutions and the future use of autonomous vehicles.

The White Paper on Accessible Transportation accepted by the Board of Supervisors in September 2017, specifically calls out the need for administrative tools tied to mobility management solutions such as reporting, cost allocation, standards, and software.

In addition to other opportunities for improvement, Richmond's First Mile/Last Mile Transportation Study has found deficiencies in infrastructure (inaccessible curb ramps, crumbling sidewalks, missing lighting) and the surrounding environment (empty parcels, high-volume streets, and the perception of safety), and a need for enhanced access to fixed-route transit services.

<sup>&</sup>lt;sup>5</sup> National Center for Mobility Management. https://nationalcenterformobilitymanagement.org/by-topic/coordination/

# Chapter 2 EXISTING CONDITIONS

#### BACKGROUND

WCCTAC represents the westernmost region of Contra Costa County as one of the County's four Regional Transportation Planning Committees (RTPC). The RTPC Committees were created in 1988 to guide transportation projects and programs included in the Measure C, half-cent, transportation sales tax approved by Contra Costa voters. WCCTAC includes the following member agencies: the cities of El Cerrito, Hercules, Pinole, Richmond, San Pablo; Contra Costa County; and the transit operators, AC Transit, BART, and WestCAT. In addition to the listed cities, West Contra Costa also includes the unincorporated areas of El Sobrante, Kensington, North Richmond, East Richmond Heights, Bayview, Crockett, Montalvin Manor, Port Costa, Rollingwood, Rodeo, Tara Hills, and Tormey.

There are a number of different transportation options that seniors and people with disabilities can access in West Contra Costa County. These include fixed-route transit, ADA-mandated paratransit, city-based paratransit, client-based and resident-based shuttles, private transportation such as taxis, Lyft, and Uber, and volunteer driver programs. Transportation options that are also available to these groups as well as to the general public, but are not described in detail, include walking, biking, and driving. Additional transportation-related resources can include subsidized fare/voucher programs, travel training, and information and referral services.

#### **DESCRIPTION OF SERVICES**

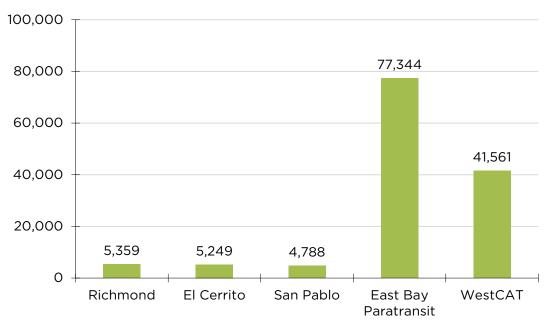
West Contra Costa offers a number of transportation options for seniors and people with disabilities. In addition to fixed-route transit, riders might use ADA-mandated paratransit, shuttle services, city-based door-to-door programs, non-profit transportation services, and private providers like taxis, Lyft, and Uber. Additional transportation options include walking, biking (for limited portions of the population), and driving or being driven by family, friends, or neighbors.

This memo focuses on the West County options funded by Measure J that specifically cater to seniors and people with disabilities who do not drive or have driving limitations. It provides a snapshot of resources available at the time of the report (it must be noted that resources change over time).



CCTA and WCCTAC provide funds to jurisdictions and transit agencies for ADAmandated (East Bay Paratransit and WestCAT Paratransit) and city-based (El Cerrito, Richmond, and San Pablo) paratransit programs. ADA-mandated paratransit programs provide the majority of paratransit trips in the study area (Figure 2-1). WCCTAC also supports non-profit organizations and other agencies by inviting them to participate in planning through the West County Mobility Management Group.

The types of transportation resources available to seniors and people with disabilities in Contra Costa County are summarized in the in the sections below.



#### Figure 2-1 Number of Passenger Trips by Service within West Contra Costa County (FY15-16)





### **ADA-Mandated Services**

ADA-mandated paratransit services are reserved for people who, due to a physical or cognitive disability, are unable to ride regular buses and trains, some or all of the time. The ADA gives transit agencies flexibility in designing their paratransit eligibility determination process, but there are several consistencies throughout each agency. These include a 21-day limit on the agency's response to an application submittal; the option of accepting either paper applications, in-person interviews, and/or functional



assessments; and an appeals process for any applicant who is initially deemed ineligible.

ADA-mandated paratransit trips typically complement a fixed-route transit system and may be provided on small buses, vans, taxis, or in sedans. ADA-paratransit service generally operates as shared-ride, door-to-door, or curb-to-curb services that must be reserved at least by close of business the day before the trip.

As required by the American Disabilities Act of 1990, paratransit services across the United States provide complementary paratransit services to any person with a disability, who is prevented from using fixed route service. Service is required within three-quarters of a mile of a fixed-route public transportation system. The service must be available during the same hours and days that the fixed-route service is available and fares may not exceed twice the non-discounted regular adult fare of the parallel fixed-routes system.



Image from WestCAT

There are two such ADA-mandated paratransit service providers in Contra Costa County: East Bay Paratransit and WestCAT Dial-A-Ride. WestCAT offers a very flexible program beyond the ADA-minimum requirements, serving seniors above 65 without requiring ADA certification and residents in geographic areas without fixedroute transit access. Both of these providers' services are detailed in the table below (Figure 2-2).

Golden Gate Transit Paratransit (GGTP) and SolTrans ADA Paratransit also serve the study

area in a limited capacity. They both go to Del Norte BART Station, where passengers typically transfer to East Bay Paratransit.



#### Figure 2-2 Summary of ADA-Mandated Paratransit Programs in West Contra Costa County

Agency	Service Area	Hours of Operation	Fares	Eligibility / Certification Process
East Bay Paratransit (EBP)	Within <sup>3</sup> / <sub>4</sub> mile of any BART station or AC Transit bus stop (excluding BART stations east of Orinda on the Pittsburg/Bay Point line)	Operates during the same days and hours as AC Transit and BART's regular fixed route services.	\$4.00 for trips between 0-12 miles; \$6 for trips between 12-20 miles; \$7 for trips over 20 miles	All people with disabilities throughout BART and AC Transit service areas; must complete a written application and arrange for an in-person assessment (IPA) at EBP offices or a satellite location
WestCAT Dial-A-Ride	Coverage for all eligible riders within service area; extended beyond service area (for special needs trips) for an additional fee. Service also provided into Martinez and Richmond. ADA service is provided to Hercules, Pinole and the unincorporated areas of Rodeo, Crockett and Port Costa. <sup>1</sup>	Monday-Friday, 6:00am to 8:00pm; Saturday, 9am to 7:00pm (early morning, late night, and Sunday service coordinated with East Bay Paratransit within <sup>3</sup> / <sub>4</sub> mile of a fixed route bus route <sup>2</sup> ); extended service area available Monday-Friday, 9:00am to 3:00pm	\$1.25 single trip fare; \$10 for ten pre-purchase tickets; \$3 for cash fare outside of WestCAT service area; \$25 for ten pre-purchased tickets outside of service area	All seniors (age 65+) and people with disabilities throughout WestCAT service area, as well as the general public in Port Costa, Crockett, and Rodeo; must complete a written application; applicant is notified by mail of eligibility status within 21 days

<sup>&</sup>lt;sup>1</sup> In addition to ADA, seniors (age 65+) and people with disabilities throughout the WestCAT service area may use Dial-A-Ride between any two points within WestCAT's service boundaries, and will not be required to transfer.

<sup>&</sup>lt;sup>2</sup> Service is provided within the timeframe that WestCAT fixed route operates, and ADA paratransit service is provided past midnight M-F.



#### **City-Based Paratransit Services**

There are three city-based, Measure J funded paratransit programs in West Contra Costa County: Easy Ride Paratransit Service, operated by the City of El Cerrito; R-Transit, operated by the City of Richmond; and San Pablo Senior Transportation and Paratransit, operated by the City of San Pablo. Some of these programs also provide services to adjacent cities and unincorporated areas of Contra Costa County. Types of services include door-todoor, travel training, group trips, and



scholarship/subsidized fare programs. San Pablo is considering applying for a grant to implement a "One Stop Ambassador Service" with other local agencies. The service would establish routes outside of their existing service area, and would operate on a limited schedule during the week, with the possibility of extending the service to nights and weekends. These city-based services are summarized in the table below (Figure 2-3).



#### Figure 2-3 Summary of West Contra Costa County City-Based Paratransit Programs

Service	City / Service Area	Description of Service	Hours of Operation	Fares	Eligibility / Certification Process
Easy Ride Paratransit Service (ERPS) <sup>3</sup>	El Cerrito	Easy Ride (door-to- door), day trips and excursions, limited service beyond El Cerrito, nutrition rides, and on- demand service	Monday- Thursday, 9:00am to 4:30pm; Friday, 9:00am to 3:30pm	\$2 single trip fare	Must be a resident of El Cerrito and 65+ years old or 18+ years old with a disability; Must complete a written application
R-Transit⁴	Richmond, El Cerrito, San Pablo, North Richmond, El Sobrante, Kensington, and Pinole	Door-to-door, group trips, senior nutrition program transportation service, and standing orders	Monday- Friday, 8:30am to 5:00pm	\$4 single trip fare (pre- scheduled); \$5 single trip fare (same-day)	Must be a resident of Richmond, North Richmond, El Sobrante, or Kensington and 55+ years old or 18+ years old with a disability; Must complete an online/written application with proof of age/disability
San Pablo Senior Transportation & Paratransit	San Pablo, Pinole Kaiser, Richmond Kaiser, and points in between	Door-to-door, group trips, nutrition program (brown bag), EBP ticket subsidy, travel training program, and standing orders	Monday- Friday, 9:00am to 4:15pm	\$2 single trip fare	Must be a resident of San Pablo and 55+ years old or 18+ years old with a disability; Must complete a written application

<sup>&</sup>lt;sup>3</sup> <u>http://www.el-cerrito.org/index.aspx?NID=285</u>

<sup>&</sup>lt;sup>4</sup> <u>http://www.ci.richmond.ca.us/2880/R-Transit-Paratransit</u>



### **Fixed-Route Transit**

Fixed-route transit is operated by public transit agencies and offers services that run on regular, pre-determined, pre-scheduled routes, usually with no variation. Per the Federal Transportation Authority (FTA), all fixed-route transit providers are legally required to provide complementary paratransit "that is comparable to the level of service provided to individuals without disabilities who use the fixed route system." Some certified paratransit riders are able to ride fixed-route transit, depending on the trip and/or their current ability. In a recent East Bay Paratransit Customer Satisfaction Survey Summary, 1 percent of riders have used public transit in their adult life since being disabled.

Aside from driving and walking, fixed-route transit is the most widely available transportation option available in West Contra Costa County. Accessibility features on fixedroute transit include:



- Buses and trains equipped with wheelchair lifts or low floor ramps to allow easy access for people with disabilities.
- Priority seating for seniors, people with disabilities, pregnant women, and other populations who need it.
- Bus drivers are trained to understand the needs of all populations who ride the bus, provide assistance in securing wheelchairs in designated spaces, and allow passengers sufficient time to be seated, and get on and off the vehicle.
- Automated announcement of stops at major intersections, stations, transfer points and, at the request of passengers, specific destinations.
- BART stations equipped with elevators to boarding platforms, for ease of access.
- Route and schedule information is provided by transit agencies, including the best way to reach a desired destination. This information is available in accessible formats, if needed.

Five of the key fixed-route transit agencies that operate in West Contra Costa County include: the Alameda-Contra Costa Transit District (AC Transit), Bay Area Rapid Transit (BART), Capitol Corridor, Golden Gate Transit, and WestCAT. Their services are summarized in the table below (Figure 2-4). In addition there are other services such as the San Joaquin intercity Amtrak service and multiple express bus services. In 2018 WETA will start ferry service between Richmond and San Francisco.



#### Figure 2-4 Summary of Fixed-Route Transit in West Contra Costa County

Fixed-Route Transit Agency	Service Area	ADA-Mandated Paratransit Provider
AC Transit	West, Central, and South Alameda County (Fremont to Albany) and Western Contra Costa County; Transbay service into San Francisco	East Bay Paratransit (in coordination with BART)
BART	Rapid rail transit in Alameda, Contra Costa, and San Francisco counties (Santa Clara County in 2019)	East Bay Paratransit (in coordination with AC Transit); other applicable paratransit providers within <sup>3</sup> / <sub>4</sub> mile of stations in other counties
Capitol Corridor	Rail service between Sacramento and San Jose	The ADA does not require that commuter rail and commuter bus services provide complementary paratransit service
Golden Gate Transit	Fixed-route bus service throughout Marin County; connects to West Contra Costa County via the Richmond-San Rafael bridge	Golden Gate Transit Paratransit Services
SolTrans	Fixed-route bus service (local and express) to the Solano County cities of Vallejo, Benicia and Fairfield, with express bus service connecting to the Contra Costa County communities of El Cerrito, Pleasant Hill and Walnut Creek	SolTrans ADA Paratransit Bus Service
WestCAT	Fixed-route bus service throughout Western Contra Costa County is very comprehensive for a relatively low density area, including the cities of Pinole, Hercules, Martinez and the unincorporated areas of Montalvin Manor, Bayview, Tara Hills, Rodeo, Crockett and Port Costa; Transbay service into San Francisco.	WestCAT Dial-A-Ride (which provides service beyond the minimum ADA requirements)



### **Shuttle Services**

Shuttle services are typically sponsored by public-sector agencies or non-profit organizations, and address unmet transit needs of the community. They can offer fixed-route, curb-to-curb, or door-to-door service. Fixed route services are defined as transportation services provided on an established and recurrent schedule on a defined route along which vehicles stop to pick up and drop off passengers at specific locations. In contrast, curb-to-curb services are defined as transportation services with a route



and schedule dependent on the origin and destination of the individuals requesting rides. Door-to-door services are similar to curb-to-curb services, but also include taking their riders from the door of their origin to the door of their destination.

Community-based transportation services are sometimes dedicated for a specific clientele (i.e. Medicaid eligible persons, seniors attending meal programs, etc.). Riders often refer to these programs by an agency they are receiving services from, such as a senior center, County Human Service agency, or regional center. The following is a breakdown of the types of community-based shuttle services available in West Contra Costa County.

#### Services Provided by Jurisdictions

Some cities or communities offer free shuttles that are designed to assist people with commuting or shopping. In addition to being free and open to the general public, these shuttles generally offer the same accessibility options, such as lifts and ramps, as fixed-route transit.

Two such shuttles currently exist in West Contra Costa County in the Cities of Hercules and Richmond. Both operate out of their respective senior centers and are intended to provide senior residents with the opportunity to go on group shopping excursions or get to and from their respective senior centers. Both of these services are limited to senior and/or disabled residents. Hercules's shuttle operates twice a month,<sup>5</sup> while the City of Richmond operates two vans through its Disabled Persons Program. These vans are used primarily for recreational group trips.<sup>6</sup> Between 2011 and 2013, the City of Richmond operated a service called Easy Go, which provided subsidized electric car rentals, bike rentals, van services, and AC Transit passes for Richmond residents. The program was operated by transMetro and funded by the City's Chevron tax settlement, but was ultimately terminated due to high costs and low usage.<sup>7</sup>

<sup>&</sup>lt;sup>5</sup> <u>http://www.co.contra-costa.ca.us/DocumentCenter/Home/View/4478</u>

<sup>&</sup>lt;sup>6</sup> Stakeholder interview with Rochelle Monk, Richmond Parks and Rec. 9.1.17.

<sup>&</sup>lt;sup>7</sup> <u>http://richmondconfidential.org/2014/12/06/after-exhausting-1-8-million-funding-richmonds-easy-go-program-yields-low-usage-rates-at-high-costs/</u>



#### Services Provided by Non-Profit Healthcare/Social Service Providers

Healthcare and social service providers also tend to offer shuttles and transportation services to and from surrounding communities. In West Contra Costa, the Kaiser Permanente Richmond Medical Center and the Center for Elders Independence (CEI) are two non-profit healthcare providers that provide shuttle services to nearby transit hubs. Lifelong Medical Care is affiliated with CEI, which runs door-to-door van service for their members.

The Kaiser Permanente Richmond Medical Center shuttle is a free weekday service offered to the Kaiser Permanente community. It runs between Richmond BART and the healthcare facility on Nevin Avenue in downtown Richmond. The shuttle runs every 15 minutes on weekdays between 6:00 a.m. to 7:00 p.m.<sup>8</sup>

The Center for Elders Independence (CEI) is a comprehensive medical/social service delivery system that provides community-based, long-term senior care services for seniors living in the East Bay. CEI has an in-house transportation service that provides transportation to and from Program of All-Inclusive Care for the Elderly (PACE) centers and outside medical appointments. The organization provides members throughout the East Bay with door-to-door van service for these appointments.<sup>9</sup>

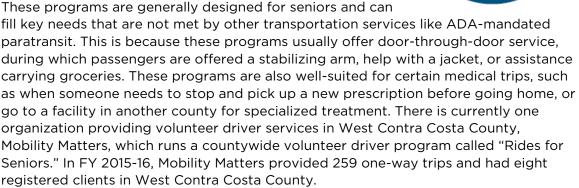
<sup>&</sup>lt;sup>8</sup> <u>https://thrive.kaiserpermanente.org/care-near-you/northern-california/eastbay/locations/richmond-medical-center/public-transportation/</u>

<sup>&</sup>lt;sup>9</sup> <u>http://www.cei.elders.org/dnn/JoinCEI/TenMostAskedQuestions(English).aspx</u>



### **Volunteer Driver Programs**

Volunteer driver programs involve connecting riders to a network of volunteers that provide one-way, round-trip, and multi-stop rides. Participation in these programs can be provided free of charge, on a donation basis, through membership dues, or at a minimal cost, and typically have an eligibility process and advance reservation requirements. They are sponsored by non-profit organizations, transit agencies, or cities and counties.



### **Travel Training**

Travel training programs provide seniors and ADA-eligible customers with a better understanding of how to use the various transit services in the area, thereby making them more comfortable with these travel options and empowering them to use transit services other than traditional paratransit. Much like providing free fixed-route service, such programs can help decrease paratransit costs and alleviate crowding on paratransit vehicles.

In FY 2016-2017, the Center for Independent Living (CIL)

received 5310 funding<sup>10</sup> and sponsored a travel training program in West Contra Costa County. CIL's Community Connections in partnership with the three city programs (San Pablo, El Cerrito, and Richmond) and WestCAT, conducted train-the-trainer training to empower staff to train seniors and people with disabilities to ride transit. CIL staff intends to continue to recruit community volunteers to train their peers. All of the stakeholders as a cohort team will continue to provide travel training to seniors and people with disabilities. In stakeholder interviews, cities expressed that they did not have staff capacity to fully implement this program at the present time and would need additional funding in order to do so.





<sup>&</sup>lt;sup>10</sup> Section 5310 of the Fixing America's Surface Transportation (FAST) Act provides federal funding to states to support private and nonprofit organizations in meeting the transportation needs of older adults and people with disabilities when the existing transportation service fails to do so.



#### **Services Provided by Private Providers**

Private transportation providers have always been an integral partner in the provision of transportation resources for seniors and people with disabilities. Private transportation providers are for-profit entities in the business of transporting people. As noted earlier, most fixed-route transit agencies contract with private transportation providers to provide ADA-mandated paratransit. This is also true of some of the shuttles described earlier. In these instances, riders do not request



or access the transportation directly from the private company, but through the public agency sponsoring the service.

Other options are more likely to be requested directly by the rider. These include taxis, Transportation Network Companies (TNCs) like Uber and Lyft, client-based and resident-based shuttle programs, and limousine and sedan services. Taxis have filled gaps in service for transportation disadvantaged populations for decades. Recently, TNCs have begun to fill some of the same gaps. Three West Contra Costa cities are investigating TNC options for transportation for seniors: El Cerrito, Richmond, and San Pablo. However, smart-phone, software-driven transportation options are difficult to track because the data is privately controlled, and data sharing agreements are negotiated on a partnership-by-partnership basis.

A final example of private transportation is concierge service. In September, WCCTAC staff began exploring the feasibility of providing Lyft Concierge service to its paratransit-eligible population. This service would allow participants to remotely request Lyft rides without the need for a smartphone or app. Private transportation providers can be helpful in making first- and last-mile connections. However, riders can face barriers when trying to use private providers directly, including affordability, accessibility for riders with mobility devices, and access to smartphones.



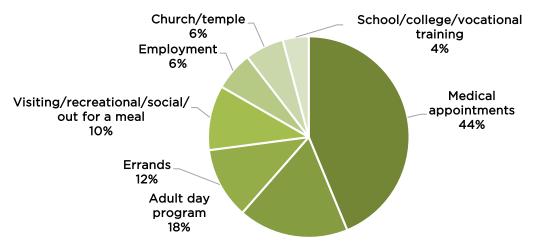
### **SUMMARY OF FINDINGS**

The project team collected data from the various transportation agencies identified in this report, and compiled and analyzed this data to compare each service's trip types, ridership, cost, on-time performance, funding sources, and top destinations. This analysis is illustrated in the sections below.

### **Types of Trips**

Cities and paratransit agencies are not able to track trip purpose for all funded programs. However, the study area's largest provider, East Bay Paratransit, reports trip purpose in their Customer Satisfaction Survey Summary. Recent data indicates that close to half (44 percent) of all trips were for medical appointments (Figure 2-5). This data applies to an area beyond West County, but data collected on destinations from West County providers confirms this. More detail on destinations is provided in the next section.

#### Figure 2-5 East Bay Paratransit Trip Purpose



Source: East Bay Paratransit Consortium Customer Satisfaction Survey 2016: Management Report

#### Destinations

The table below details each West Contra Costa County paratransit service's top 10 passenger trip destinations (Figure 2-6). The overwhelming majority of trips made by passengers of these paratransit services are to either shopping/pharmacy facilities or medical facilities. Additional destinations include social/recreational facilities, senior living facilities, dialysis centers, and adult daycare facilities (Figure 2-7).

Among the top destinations of West Contra Costa paratransit passengers, several are out of WCCTAC's jurisdiction. Based on data from East Bay Paratransit, 5,248 of its 77,344 trips are transfer trips to another operator. This means that almost 7% of East Bay Paratransit's total number of trips are to outside of its jurisdiction. Many of these trips are to the medical facilities in Martinez, a city outside of East Bay Paratransit's jurisdiction.



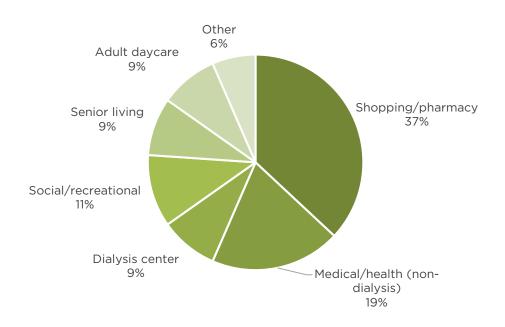
#### Figure 2-6 Top 10 Destinations of West Contra Costa Paratransit Passengers by Program Operator

City/Agency	Most Frequent Destination	Facility Type
Richmond	Richmond Senior Citizens Center	Social/recreational
	Heritage Park at Hilltop (senior housing facility)	Senior living
	Guardian Adult Day Health Care	Adult daycare
	Alzheimer's Respite & Adult Day Cares Services	Adult daycare
	NIAD Art Center	Social/recreational
	Dyer Family Care Home (assisted living facility)	Senior living
	Address on 26 <sup>th</sup> St, Richmond	Other
	Richmond Memorial Convention Center	Social/recreational
	West County Health Center	Medical/health
	Address on 47 <sup>th</sup> Street, Richmond	Other
El Cerrito	Senior Center	Social/recreational
	El Cerrito Plaza	Shopping/pharmacy
	Medical centers	Medical/health
	Safeway	Shopping/pharmacy
	Dialysis Center	Dialysis center
	BART Station	Other
	Hair dressers	Shopping/pharmacy
	Restaurants	Shopping/pharmacy
	Senior Housing	Senior living
	St. John's Senior Center	Social/recreational
San Pablo	Kaiser Richmond & Kaiser Pinole	Medical/health
	Safeway & Raley's	Shopping/pharmacy
	West County Health Center	Medical/health
	Walgreens (San Pablo & Richmond)	Shopping/pharmacy
	Hilltop Mall	Shopping/pharmacy
	Pinole Shopping Center	Shopping/pharmacy
	San Pablo Town Center	Shopping/pharmacy
	Hilltop Shopping Plaza	Shopping/pharmacy
	Pinole Medical Facilities	Medical/health
	Lab Corp, Lifelong & Medical Offices	Medical/health



City/Agency	Most Frequent Destination	Facility Type
East Bay	El Cerrito Dialysis	Dialysis center
Paratransit	CA Autism Foundation	Senior living
	Target Pharmacy	Shopping/pharmacy
	Asian Community Mental Health	Medical/health
	Ventura Hills Manor House	Senior living
	DaVita Dialysis	Dialysis center
	Contra Costa County – ARC	Adult daycare
	Kaiser Richmond	Medical/health
	Guardian Adult Day Health	Medical/health
	San Pablo Dialysis	Dialysis center
WestCAT	Pinole senior centers	Social/recreational
	Hercules senior centers	Social/recreational
	Kaiser Richmond & Kaiser Pinole	Medical/health
	Safeway	Shopping/pharmacy
	Lucky Supermarket	Shopping/pharmacy
	Food Maxx	Shopping/pharmacy
	Alliance Medical Group	Medical/health
	Hilltop Mall	Shopping/pharmacy
	Walgreens	Shopping/pharmacy
	Target	Shopping/pharmacy

Figure 2-7 Percent of Top Ten Destinations by Facility Type





#### **Medical Trips**

As noted above, medical facilities are a frequent destination for seniors and people with disabilities. Among the top ten destinations of the five West Contra Costa County paratransit providers, ten were to medical facilities. These include the Pinole and Richmond Kaiser Offices, West County Health Center, Asian Community Mental Health Services, Alliance Medical Group, LabCorp, Lifelong and other medical facilities whose names were not specified. The Contra Costa Health Plan through staff in Martinez helps MediCal/Medicare eligible



people in Contra Costa County access transportation programs for medical needs.

A major impact on the landscape of medical trips in West Contra Costa County was the 2015 closure of Doctors Medical Center (DMC) hospital in San Pablo. DMC treated mostly MediCal and Medicare patients and the uninsured, and provided the only non-Kaiser emergency room facilities in West Contra Costa County.

LifeLong Medical Care, an urgent-care clinic across the street from the closed hospital, opened the same day the medical center closed and is staffed by some of the hospital's veteran emergency physicians. The county also set up a 24-hour advice line and added 1,200 ambulance hours per month.<sup>11</sup> According to the San Francisco Chronicle, the hospital served 250,000 residents between Berkeley and Vallejo for more than 60 years.

MD Urgent Care also opened a branch in El Cerrito in 2017, on the corner of San Pablo and Moeser, that offers drop in urgent care services seven days a week. These types of services offer residents local care but without Emergency Room wait times.

<sup>&</sup>lt;sup>11</sup> <u>http://www.sfchronicle.com/business/article/A-year-after-hospital-closed-250-000-in-Contra-</u> 7278435.php



### Ridership

Due to the size of their service area, East Bay Paratransit and WestCAT serve far more passengers than do city-based paratransit providers. Compared to the other West Contra Costa paratransit providers, East Bay Paratransit service has the largest number of one-way annual trips per active user (36). In contrast, WestCAT, the other regional paratransit service, and West Contra Costa County's city-based programs range between 3 and 11 trips per user (Figure 2-8). While WestCAT



has the lowest number of annual trips per active user, the number of individuals who use it is significantly higher than the other operators. This may be due to the fact that WestCAT Dial-a-Ride service is available to certain non-senior or disabled residents based on geographic location, resulting in more people using the service, but doing so less often.

City/Agency	Service	Passenger Trips FY15-16	Active Users FY15-16	Annual Trips per Active User
Richmond	Door-to-Door	5,359	1,484	3.6
El Cerrito	Easy Ride (door-to-door)	5,249	475	11.1
San Pablo	Door-to-Door	4,788	430 <sup>12</sup>	11.1
East Bay Paratransit	Advance Reserve ADA Paratransit (door-to-door)	77,344	2,169	36.3
WestCAT <sup>13</sup>	Dial-a-Ride	41,561 <sup>14</sup>	14,243	2.9

Figure 2-8	Paratransit Passenge	r Trips vs.	Active	Users in	West	Contra C	Costa
	County						

<sup>&</sup>lt;sup>12</sup> Estimate of total registered clients for FY 2015-2016

<sup>&</sup>lt;sup>13</sup> WestCAT Dial-a-Ride service is available to certain non-senior or disabled residents based on geographic location.

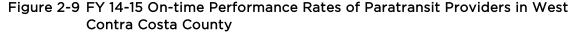
<sup>&</sup>lt;sup>14</sup> Passenger trips were recorded from the National Transit Database and confirmed with the program.

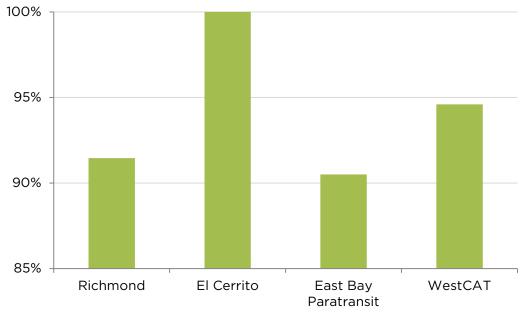


### **On-Time Performance**

Many of the study area's paratransit agencies have a relatively high on-time performance (OTP) rate. None of the reporting agencies reported an OTP rate of less than 90%, and El Cerrito's program reported an OTP rate of 100% within a 20minute window of vehicles' scheduled arrival time. San Pablo did not include any OTP metrics in its performance data, many smaller programs do not have the software to track on-time performance.







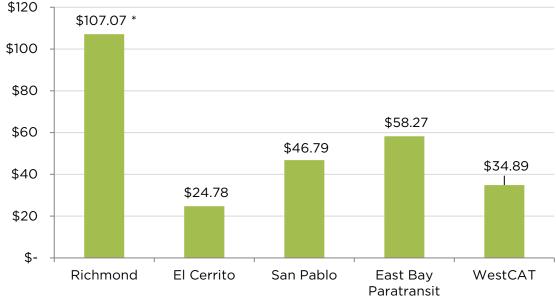


### Cost

overhead cost lower.

Richmond's paratransit service costs notably more per trip than the other paratransit service providers in the study area, at just over \$100 per trip. The remaining paratransit services cost between \$25 and \$60 per trip, with El Cerrito having the lowest cost per trip for a city program. Contributing factors to El Cerrito's low cost per trip likely include the service's shorter trip distances, which enables them to make more trips per day (due to a smaller coverage area) and the fact that trips often carry

multiple passengers. All El Cerrito drivers are part-time employees which has kept Figure 2-10 Cost per Trip of Paratransit Services in West Contra Costa County



\* The City of Richmond reported \$163.84 per passenger in FY 2016-17 from a

May 23, 2017 Staff Report to Richmond City Council.



### **Current Conditions**

While there are large discrepancies between annual trips per active user, on-time performance, and cost per trip among the five paratransit programs in West Contra Costa County, these numbers have been relatively consistent over the past several years. The one exception to this is the City of Richmond, where the paratransit program has recently struggled to meet client needs within financial constraints due to driver injuries. While the City of Richmond's funding has been consistent between FY2013-14 and FY2016-17, and fares were increased to \$4, passenger fare revenue has decreased by over 50 percent. Over that same period of time, the City's gross cost per trip has nearly doubled and the total number of passenger trips has decreased by over one third.<sup>15</sup> In September 2017, Richmond issued an RFP for operation of its paratransit services. Two responses were received, but as of December 2017, no contract had been awarded. It should be noted that Richmond's Measure J revenues have been suspended due to the program's operational issues and they did not receive FY 2017-18 funds.

#### **KEY FINDINGS**

- All five agencies offer door-to-door paratransit trips in West Contra Costa County. EBP and WestCAT technically offer curb-to-curb with door-to-door service upon request. Some service areas overlap indicating the benefit of continuing rider education on services.
- There is a need for increased access to volunteer driver trips and travel training. Mobility Matters is serving a small number of registrants. Cities do not have the staffing to fully implement travel training programs for their residents.
- The overwhelming majority of trips made by passengers of these paratransit services are to either medical facilities, senior facilities, or grocery stores. Additional destinations include senior housing, an art center, transit hubs, pharmacies, and shopping centers.
- The closure of San Pablo's Doctors Medical Center hospital in 2015 resulted in an increase in trip requests for some transportation providers serving seniors and people with disabilities in West Contra Costa County but not others. The providers reporting increases include the City of San Pablo and Mobility Matters, but East Bay Paratransit and WestCAT did not report an increase in demand. Interview respondents also noted challenges with access to medical services since the closure of the hospital (see Chapter Four). DMC treated mostly MediCal and Medicare patients and the uninsured, and provided the only non-Kaiser emergency room facilities in West Contra Costa County. This closure represents a broader trend of medical facility consolidations, which put added strain on existing paratransit services and threaten patient safety.
- Richmond shows the highest cost per trip at \$107. The other programs are within industry and area norms for curb-to-curb or door-to-door trips. In May 2017, Richmond staff gave their City Council an update on service and identified other challenges, as well as quoting a cost per trip of \$163.84.

<sup>&</sup>lt;sup>15</sup> Options for Restructuring Richmond Paratransit Service, May 23, 2017.

# OCHAPTER 3 OUTCOMES FROM PUBLIC PARTICIPATION AND OUTREACH EFFORTS

The WCCTAC Needs Assessment Study's initial scope of work suggested several avenues for public participation. These included reviewing existing R-Transit (City of Richmond) paratransit satisfaction information, conducting stakeholder interviews, and holding one public workshop. Upon further review with WCCTAC Staff and the West County Mobility Management Group, project managers deemed one public workshop insufficient to meet the diverse geographic needs of West County. The revised plan involved WCCTAC staff presenting at a variety of existing West County meetings and events, with the Nelson\Nygaard consultant team supporting this effort through stakeholder interviews, and the development of an Outreach Toolkit, which would serve to identify additional channels of communication to the senior and disabled communities within West County. While the consultant team made every effort to interview all paratransit service providers and other stakeholders in West County, there were a few stakeholders they were unable to meet with due to scheduling conflicts and budget limitations.

#### **STAKEHOLDER INTERVIEW SUMMARY**

Between May and September of 2017, the consultant team conducted ten stakeholder interviews with a diversity of stakeholders throughout West County. These stakeholders included staff from cities, transit agencies, county departments, and social service providers from around the County. Many of the issues brought up at the interviews are widespread and ongoing. These include the impact of Doctors Medical Center's closure, concerns with the City of Richmond's paratransit program, paratransit service and coverage gaps within West County, and the lack of coordination between West County paratransit providers.

The team conducted stakeholder interviews with Measure J transportation providers and other stakeholders based on their availability. Figure 3-1 shows the list of stakeholders that the Team reached out to for input. Staff reached out to all identified stakeholders and was able to make contact with ten out of eleven of those approached. Highlights from stakeholder meetings are detailed in the Appendix of this report.



Additionally the team met several times with the City of Richmond, WCCTAC, CCTA, and County staff to discuss Richmond's program and upcoming RFP.

Jurisdiction/Agency	Interviewee – Staff	Interview Date
City of El Cerrito	Janet Bilbas, Vivian Brandt	May 18, 2017
WestCAT	Rob Thompson, Mica McFadden, Donesha McKinley	May 24, 2017
City of San Pablo	Vicky Voicehowsky	July 18, 2017
Mobility Matters	Elaine Welch	August 2, 2017
Center for Independent Living (CIL)	Rebeca Servin	August 4, 2017
Contra Costa County Department of Conservation and Development	John Cunningham	August 8, 2017
Board of Supervisors District I	Joan Carpenter	August 16, 2017
City of Richmond Community Services Director	Rochelle Monk	September 1, 2017
East Bay Paratransit	Mary Rowlands via email	September 25, 2017
City of Richmond	Lori Reese-Brown	Richard Weiner in communication throughout project

Figure 3-1	WCCTAC Needs	Assessment Stakeholder	Interview Basic Information
------------	--------------	------------------------	-----------------------------

### **OUTREACH MEETING SUMMARY**

Based on the plan agreed to by the WCCTAC and the Nelson\Nygaard consultant team, WCCTAC staff spearheaded the effort to advertise the Needs Assessment Study at relevant events throughout West County. The consultant team supported this effort by creating the PowerPoint presentation and outreach surveys for these events. In total, WCCTAC staff presented at seven such events, reaching a captive audience of almost 200 individuals. At several meetings, staff from relevant transit agencies was also present to support West County's outreach efforts. This included East Bay Paratransit staff, who were present at outreach events in San Pablo, Pinole, and Hercules, and WestCAT staff, who were present at outreach events in San Pablo and Pinole. Staff also reached out to disabled residents to invite them to outreach events.

At each event, WCCTAC staff gave a brief presentation on the Study, responded to questions and comments from the audience, and distributed outreach surveys to participants. They also distributed "Way to Go Contra Costa" guides and goodie bags with WCCTAC swag to thank participants for attending. Individuals who completed the outreach survey were given a raffle ticket for a drawing. The winners of the drawing received a \$15 Jamba Juice Gift Card as part of an incentive to attend the event and respond to the survey. WCCTAC staff also provided food and refreshments



at each event to incentivize attendance. Figure 3-2 highlights the meetings at which WCCTAC staff presented. Participant feedback was diligently recorded at the meetings, which will ultimately contribute to the recommendations detailed in the Final Report.

Community	Date	Type of Event	Venue	Number of Attendees	Contact
Richmond	October 18, 2017	Tabling event	City of Richmond Senior Center	25	Peter Defabio, Senior Center Coordinator
San Pablo	October 19, 2017	Morning brunch	San Pablo Senior Center	32	Vicky Voicehowsky
Hercules	October 20, 2017	Lunch program	Hercules Senior Center	47	Valerie
El Cerrito	October 25, 2017	Breakfast meeting	El Cerrito Community Center	20	Janet Bilbas
Pinole	October 26, 2017	Lunch program	City of Pinole Senior Center	30 (approx.)	Kristina Griffith
Kensington	November 1, 2017	N/A	Kensington Community Center	23	Kate Rauch
North Richmond	November 7, 2017	Monthly Municipal Action Council (MAC) meeting	North Richmond Senior Center	15 (approx.)	Robert Rogers
	•		Total number of attendees	192	

#### Figure 3-2 List of Outreach Meetings and Locations

Highlights from each outreach meeting's participant feedback session are detailed in Figure 3-3. At several meetings, staff was urged to organize additional meetings around West County. Specifically, staff was asked to hold outreach meetings at the North Richmond Senior Center and the senior center at Christ Lutheran Church in El Cerrito. WCCTAC staff is in the process of following up on these requests.



Community	Feedback
Hercules	<ul> <li>Attendees were aware of WestCAT services and expressed positive feelings towards the local dial-a-ride and paratransit services</li> <li>There was a desire to use WestCAT/paratransit to travel outside of WestCAT service area without a transfer</li> <li>Attendees expressed frustration at fact that travel from Richmond to Hercules requires a transfer</li> </ul>
Richmond	<ul> <li>Several attendees drive or are driven by family to the Senior Center</li> <li>Many attendees travel to Senior Center in the morning and leave early in the afternoon</li> <li>Senior Center is a social space, with a pool table, exercise class, and lunch</li> <li>Not many seniors purchase lunch at the Senior Center, as they find the \$2-\$3 lunch prices prohibitive</li> <li>Several attendees ride the bus or walk to the Senior Center</li> <li>A couple of attendees travel to the Senior Center regularly on R-Transit</li> </ul>
San Pablo	<ul> <li>Many attendees ride City operated paratransit; some ride AC Transit</li> <li>Many attendees are actively engaged in Senior Center activities and attend them frequently</li> <li>Attendees are familiar with Senior Center staff and love City paratransit drivers</li> <li>Attendees expressed great appreciation for local paratransit service</li> </ul>
El Cerrito	<ul> <li>General concern for lack of transit service in El Cerrito hills</li> <li>Appreciation for City operated paratransit, but want more service and coverage</li> <li>Interest in Lyft and Uber type programs, as well as GoGoGrandparent</li> <li>Concerns with safety on transit – especially BART and Route 72 bus</li> <li>Some interest in travel trainings</li> </ul>
Pinole	<ul> <li>Much of group affiliated with Homebound Housing (assisted living facility)</li> <li>General interest in Clipper Card Senior Discount Program</li> </ul>
Kensington	<ul> <li>General interest in concierge type services that work with Lyft and Uber (i.e. GoGoGrandparent)</li> <li>Pleased with low cost of senior disabled transit service</li> <li>No attendee knowledge of R-Transit or local paratransit services that serve unincorporated parts of West county</li> <li>Many attendees travel to Alameda County for medical appointments and activities</li> <li>Desire to pilot a subsidized ride-hailing program (e.g. Lyft, Uber)</li> <li>Concerns with safety and transporting people during a disaster</li> <li>Many attendees share transportation services to travel to airport, El Cerrito Plaza, and medical appointments</li> </ul>
North Richmond	<ul> <li>Very brief presentation at monthly Municipal Action Council (MAC) meeting</li> <li>WCCTAC staff introduced agency, shared the fact there is a study being done, and distributed Contra Costa "Way to Go" Guide</li> </ul>

#### Figure 3-3 Feedback from Outreach Meetings

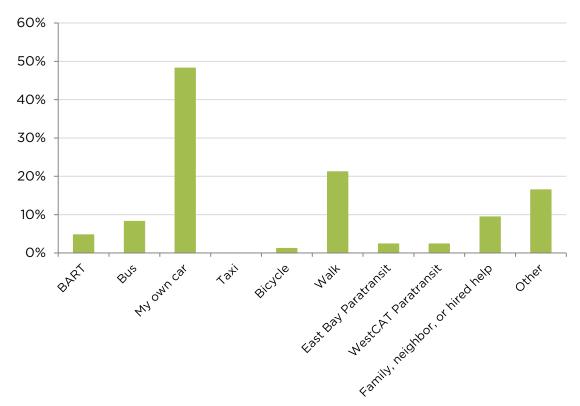


### **SURVEY RESULTS**

The consultant team created a fifteen-question Needs Assessment survey to better understand how West County's senior and disabled communities use existing paratransit services and how they would like to see these services improve. WCCTAC staff distributed this survey at outreach events, and posted an online version of the survey for local municipalities to distribute as they chose. In total, 89 surveys were submitted. Among these, 87 were filled out at outreach meetings and only two were submitted online. The results are highlighted in the charts below.

#### Travel Mode

Overall, almost fifty percent (48 percent) of survey respondents drove their own car on the day that they took the survey. While a similar number (57 percent) of respondents reported the car as one of their most frequented modes of transportation, almost as many respondents claimed to use BART (50 percent) or the bus (38 percent) on a regular basis. A significant number of respondents also walk (31 percent), and get a ride from a friend, family member, or neighbor (28 percent) (Figure 3-4 and Figure 3-5).









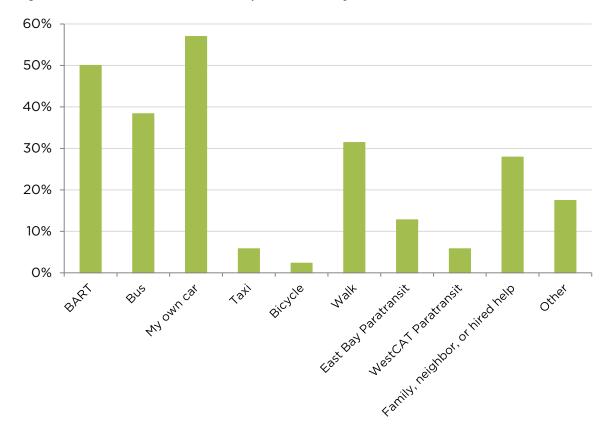


Figure 3-5 Which modes of transportation do you USUALLY use?



#### Trip Purpose

When asked about the purpose of their most frequent travels, almost three-quarters of respondents (72 percent) reported that they travel most frequently to get to medical appointments. Approximately two-thirds (67 percent) travel to shop for groceries, and a little over half (55 percent) travel to get to their local senior center (Figure 3-6). When asked about which destinations were most difficult for them to get to, respondents overwhelmingly chose medical appointments over other options (55 percent). Grocery shopping and visiting friends and family were a distant second, both at 30 percent (Figure 3-7).

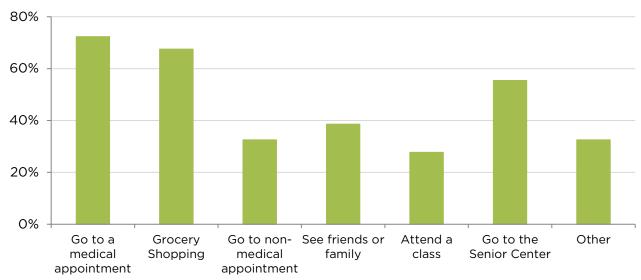
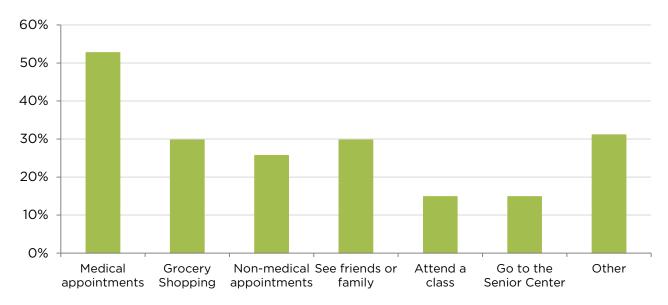


Figure 3-6 What is the purpose of your most frequent travels?

Figure 3-7 Which of these destinations are most difficult for you to get to?





When asked about where they receive the majority of their medical care, 32 percent said Richmond, 29 percent said Oakland, and 23 percent said Pinole (Figure 3-8). This may be a result of the fact that a plurality of respondents (21 percent) are from Richmond, while over a quarter (27 percent) live in either El Cerrito or Kensington, the southernmost municipalities in Contra Costa County (Figure 3-9).

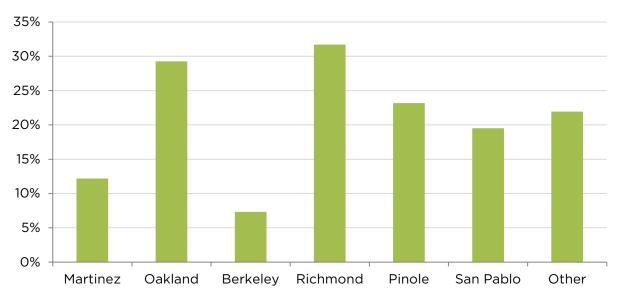
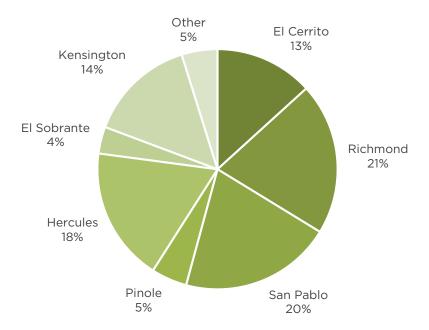


Figure 3-8 Where do you receive the majority of your care?

Figure 3-9 Where do you live?





## Transportation Service Type

When asked about the type of transportation services that are needed but not currently received, a majority of respondents (55 percent) said evening and weekend trips. Same-day trips came in second with 36 percent of responses, while out-of-area medical trips received 31 percent of responses (Figure 3-10).

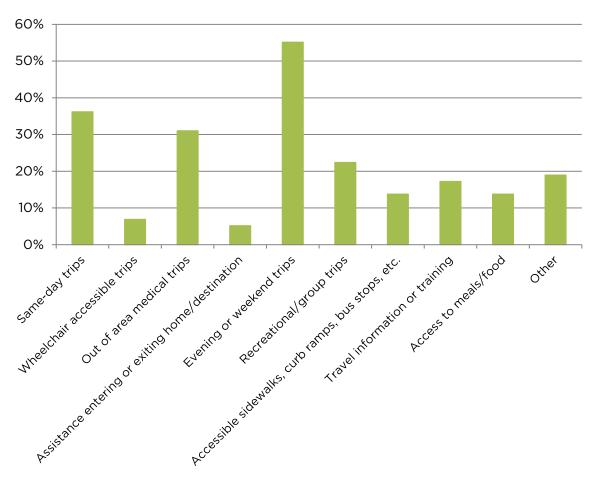


Figure 3-10 What transportation services do you need that you do not currently receive?



## Other Notable Results

Other results from the 89 survey responses include:

- Around one-third of respondents (31 percent) have had challenges obtaining medical care since the closure of Doctors Medical Center
- Almost half of respondents (48 percent) would like to get to parts of Contra Costa County that they are unable to due to a lack of convenient transportation options
- Almost half of respondents (47 percent) travel with either a cane, a walker, or a rollator
- Around four-fifths of respondents (79 percent) are NOT certified as disabled with either East Bay Paratransit, WestCAT, or the Regional Transportation Connection (RTC) program<sup>1</sup>
- Among the 87 percent of respondents who own cell phones, only 65 percent own a cell phone with internet capabilities.

<sup>&</sup>lt;sup>1</sup> WestCAT does not require ADA certification for riders 65 and above



## **KEY FINDINGS**

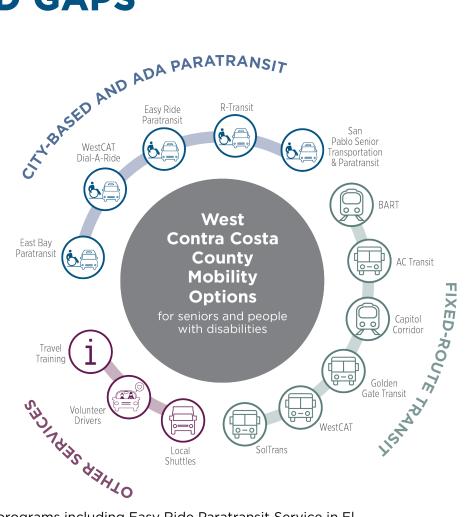
- Many West County residents drive or are driven by family and friends and report a lack of other convenient transportation options.
- The greatest transportation coverage gap is getting to and from medical appointments. A significant minority of residents need to access medical facilities in Alameda County, which requires a lengthy trip. City-based paratransit programs do not transport riders outside of the County.
- Residents are interested in more evening, weekend, and same-day trip services.
- Many residents are disabled but are not certified as such by any of the local paratransit agencies or the Regional Transportation Connection (RTC) program, which is required for a discounted Clipper Card, suggesting that these individuals would likely benefit from a more robust outreach program. It is unclear if these residents are eligible for Senior Clipper Cards, which are easier to obtain.
- City paratransit programs do not all use the same eligibility application or have the same requirements, making it difficult for West County residents to determine if they are eligible or how to apply.
- There is a general concern with the lack of coordination between paratransit agencies, which leads to burdensome transfers, disparate fares and payment options, and service and coverage gaps throughout West County.
- West County paratransit service providers have had difficulty coordinating with Richmond's R-Transit service or determining what services are available.
- Richmond's R-Transit service does not consistently serve the unincorporated areas around the City of Richmond, despite those communities being in its coverage area.
- The closure of Doctors Medical Center has created transportation concerns for many residents.
- There is an interest in incorporating ride-hailing services (Lyft, Uber, etc.) into future West County mobility plans.
- There is a strong interest in receiving travel training that focuses on the use of Clipper Card, ride-hailing services (Lyft, Uber, etc.), concierge services, the use of smartphones in making transportation choices, and general lessons on how to ride transit.

## Chapter 4 TRANSPORTATION NEEDS AND GAPS

The purpose of this Study is to identify current mobility needs among West Contra Costa County's senior and disabled population so that funding from the county's Measure J sales tax revenues may be programmed to highest benefit.

An assessment of existing conditions as well as direct feedback from constituents throughout WCCTAC's service area provide a clear understanding of current mobility needs. According to these sources, the current needs persist despite existing funding, suggesting there may be a benefit in identifying additional funding sources, and also to reconfiguring the distribution of existing funding.

Also according to these sources, Measure J appears to



be funding several successful programs including Easy Ride Paratransit Service in El Cerrito, San Pablo Senior Transportation and Paratransit, and supports ADA Paratransit provided locally by East Bay Paratransit and WestCAT. WestCAT is able to exceed ADA Paratransit requirements in geography, schedule, and eligibility. Measure J providers have also successfully partnered with the Center for Independent Living (CIL) on a train-the-trainer travel training program called Community Connections.



## **AREAWIDE MOBILITY NEEDS**

- Temporal gaps exist for seniors and people with disabilities. Constituents throughout West County cite a lack of available mobility services at evening and weekend times. They also cite a desire to access same-day trip needs, such as shopping or last-minute medical needs.
- Medical care access has been reduced with the closure of the Doctors Medical Center. The Doctors Medical Center offered the only emergency room facility in West County. With its



closure, stakeholders report an increase in trip needs to destinations outside of West County, such as Oakland or Martinez. Municipal providers only provide trips within jurisdictional boundaries.

- Transfers between ADA Paratransit service providers, city-based services, and across service areas remain a barrier. These transfers can be difficult to arrange, costly, result in longer trips, and raise concerns about passenger safety.
- Awareness of programs among eligible population is lacking. Stakeholders find a lack of awareness of programs. Further, many who might otherwise be eligible have not been certified to use paratransit services.
- High reliance on personal auto as a mode of travel among area seniors. If for no other reason to ensure the safety of the aging population, there is a need to increase services and awareness of those services among the eligible population. The most frequent trips this group tends to make are for medical trips, which are also the most difficult to get to, as reported by seniors.
- Poor or lacking pedestrian infrastructure makes many areas of West County difficult to navigate by seniors or other individuals with limited mobility. Improvements to area walkability would increase access to fixed-route transit.
- Service area challenges for East Bay Paratransit. West County is far from the EBP core service area. To serve it better, it would require a local storage and maintenance yard.



## CITY-BASED AND UNINCORPORATED AREAS NEEDS

Travel training resources are limited. Currently, cities offer travel training programs, but lack the staff resources to adequately implement CIL's train-the-trainer program. Further, constituents report a desire for training on finding internet-based travel information and also on interacting with mobile app-based transportation service. Close to 90 percent of survey respondents have mobile phones, but only 65 percent of those have internet capability on their mobile phones.



- Limited service to lower density/hilly areas. Even within city programs, providers find it difficult to serve lower density areas, and harder to reach the eligible population. The unincorporated areas in particular have less funding to address needs.
- Current City of Richmond service is unreliable. The City released an RFP in Fall 2017 and received two responses, but no new contract has been signed. Under service as reported for FY 2015-16, the primary destinations served include senior centers and housing, but other trip types may have been under-served. Richmond did not submit an application for FY 2017-18 Measure J funding so current funding is suspended.



## **PROGRAMMATIC/ADMINISTRATIVE NEEDS**

- Limited coordination between existing providers. This limits ease of use for users and presents difficulty to providers. There may be a benefit of providing a mobility manager role within West County in recognition of users' need to connect with destinations outside their jurisdiction (e.g. medical appointments in Richmond or Oakland).
- Limited accountability for Measure J-funded program performance. Measure J recipients report performance annually to CCTA as part of the Claim



process but it is unclear what analysis is done on this data and who it is reported to. WCCTAC has the capacity to choose where most Measure J funds are allocated. Of the 35 percent of Measure J Program 15 funds that go to West County, 23 percent of the annual allocation is "protected" by the expenditure plan. WCCTAC has the capacity to direct the remaining 12 percent of the West County allocation and 100 percent of Program 20b funds. However, political will to redistribute funding is difficult to find in many jurisdictions, not just West County.



The Nelson\Nygaard consultant team has reviewed information gathered in earlier stages of the report to develop short and long term strategies for the West Contra Costa Transportation Advisory Committee (WCCTAC) to consider in the future. Strategies are based on a review of prior studies and existing conditions, stakeholder interviews, and outcomes from public participation.

Short term strategies are lower in cost and could be implemented in 1-2 years. Funding could come from current Measure J resources including Program 20b, or other pilot funding identified by WCCTAC, the Contra Costa Transportation Authority (CCTA), or Contra Costa County.

Long term strategies would take a longer time to implement and would likely take greater coordination and funding. In addition to Measure J, funding for these strategies could come from FTA 5310 and/or a future sales tax measure similar to Measure X.

It is worth noting that all the strategies face potential obstacles to implementation. The most obvious one is funding, but it will also be necessary for the various stakeholders (WCCTAC, Contra Costa County, transit agencies, cities, non-profit organizations, etc.) to commit to working together to implement new strategies. Many strategies may also require additional staff effort, which is a concern for staff with substantial duties already.



## **SHORT-TERM STRATEGIES**



#### #1: BETTER COORDINATION OF WEST COUNTY NON-ADA SERVICES

## What is it?

This strategy proposes several potential actions including:

- Specific program intervention in or related to Richmond
- Continuing education in city programs regarding all transportation services available
- Creating better communication between transportation service providers in West County

At the time this report is being written, the City of Richmond paratransit program (R-Transit) is having difficulty meeting demand and staying within budget. Many drivers are unavailable due to injury, and the unincorporated areas of West County are not being served. A recent Request for Proposals has not resulted in a clear direction for a new service configuration. WCCTAC and CCTA will need to work together with the City of Richmond to develop a full response. However, the current geographic layout of the City's transportation responsibilities are not logical and, combined with the other issues listed, make it infeasible to effectively meet the needs of City and unincorporated residents. One option would be to consolidate R-Transit services under another program (e.g. San Pablo) and reassign responsibility for the unincorporated areas. This might lead to a later long term strategy of creating one West County transportation service provider for all non-ADA trips.

El Cerrito and San Pablo staff continue to educate their residents and riders regarding all the transportation services available to them. El Cerrito recently hosted an informational meeting about Lyft as an option for seniors. San Pablo currently works with East Bay Paratransit, which conducts certification interviews weekly at the Senior Center. Program managers could implement a marketing campaign to promote all transportation services in West County. They should have a clear idea of how riders qualify for city programs and ADA-mandated paratransit certification. They should also have a clear idea of the limitations of ADA-mandated paratransit and identify what their program can do differently/better than ADA-mandated paratransit. Continued outreach can be done through senior center events and newsletters, City social media, and community advisory committees. Involving riders in the discussion about what the city program can do to supplement the ADA-mandated program will help increase buy-in and also serve as rider education. One important caution, with any increase in marketing and awareness, there is a concern that resources will not accommodate the corresponding growth in demand. Therefore it is helpful to implement such efforts in phases over time.

Building on the successful West County Mobility Management Group, WCCTAC should convene a provider advisory committee, similar to its Technical Advisory Committee (TAC), to report to the WCCTAC Board. The provider advisory committee would need to be formalized with simple Bylaws, agreed to by each member, and recognized by



the WCCTAC Board. Convening a formally recognized advisory committee would serve several purposes – it would emphasize the importance of these services to the WCCTAC Board, it would create better communication between the transportation service providers, and demonstrate commitment to coordination for future funding opportunities.

The WCMM is currently serving as a de facto provider advisory committee. The new committee could meet on the same days at the beginning or end of the WCMM meeting. Recurring agenda items could include performance trends, certifications, and transfers to other areas/services. Recurring agenda items for the WCMM portion could include Information & Referral, travel training, funding, and updates and announcements. The committee could also open up discussions with the WCCTAC TAC about addressing path-of-travel issues.

## What need does it solve for West Contra Costa County?

Improving service related to the City of Richmond program is a necessary step for coordination and to provide consistent service to consumers.

Continuing efforts to educate residents and riders regarding the transportation services available to them, and creating better communication between transportation service providers in West County will make better use of existing resources and Measure J funding. Better communication between providers allows better coordination. Providers can easily inform riders about other programs they can use and connect them immediately. This creates a more seamless transportation program for riders and better prepares all stakeholders for future mobility management improvements.

## Who would be appropriate implementation partners?

Improvements in the City of Richmond's service area and possible reassigning of the unincorporated areas will require WCCTAC and CCTA to work together with the City of Richmond, and other necessary stakeholders.

Continuing rider education efforts will require input from city staff and East Bay Paratransit and WestCAT Dial-A-Ride staff. WCCTAC could support planning for efforts through the provider advisory committee, especially for areas without a city program.

#### How much does it cost?

All efforts will require staff administrative time for providers and from WCCTAC to implement.

Challenges in R-Transit already require staff time in Richmond, WCCTAC, and CCTA.

## Are there any local examples?

Alameda County provides the closest example of a mixture of city and ADA-mandated paratransit programs that meet regularly, have uniform policies, and have ongoing communication. West County could provide an example to the rest of Contra Costa



County. SF Paratransit provides a good example of informing consumers about multiple options.

In relation to R-Transit, the City of Pleasanton provides an example of a city-run program that uses city employees and requires city funds. The City is currently looking at options to reconfigure its service to lessen the financial burden on general funds. Alameda County also has several examples of jurisdictions serving neighboring cities/areas, e.g. Oakland serves Piedmont, Fremont serves Newark, and Hayward serves unincorporated central Alameda County.

## What are the next steps?

As noted above, WCCTAC could support planning for outreach and realignment efforts through the proposed provider advisory committee. The committee could also work on Bylaws, creating uniform definitions, policies, and requirements for Measure J funded paratransit programs. They could also work with CCTA on conducting more detailed analysis of the performance measures submitted through Measure J claim forms, and developing a uniform city application. Members could request examples of all of these from Alameda County.

Also as noted above, WCCTAC and CCTA will need to work together with the City of Richmond to determine how best to improve their current R-Transit model.



## **#2: CREATE A TRAVEL ORIENTATION PROGRAM**

## What is it?

Travel orientation, also known as transit orientation, is less formal and involved than traditional travel training and explains transportation systems by sharing information about trip planning, schedules, maps, fare systems, mobility devices, new mobility services, and benefits and services. It may be conducted in a group or one-on-one.<sup>1</sup>

Within West County, two ideas for travel orientation are "tech" training by matching seniors with middle/high school students to practice using their smartphones and Clipper orientations to encourage use of fixed route transit. Alternately, a non-profit organization could be contracted to provide the "tech training."

## What need does it solve for West Contra Costa County?

Many consumers requested further information on using transit and/or ride-hailing apps. These strategies are fast low-cost ways to provide travel training.

## Who would be appropriate implementation partners?

Senior center staff could contact their counterparts in the school district about arranging the "tech" training matching opportunities.

<sup>&</sup>lt;sup>1</sup> <u>https://www.mass.gov/service-details/offering-travel-instruction</u>



Senior Clipper cards can be obtained online or through the mail. Senior centers can arrange an activity around applying for the cards, and then when they arrive offer the orientation. Curriculum help could be requested from Center for Independent Living (CIL) and/or the City of Fremont. In FY 2016-2017, CIL sponsored a train-the-trainer travel training program in West Contra Costa County.

## How much does it cost?

These efforts would require staff administrative time to set up and run meetings.

## Are there any local examples?

WestCAT currently distributes Senior Clipper Cards and has a Senior/ADA passenger orientation that is held monthly for passengers. AC Transit provides Clipper orientations at senior centers in El Cerrito and San Pablo. The City of Emeryville does the "tech" training matching program and the City of Fremont does Clipper orientations, as well as being authorized to issue senior Clipper cards. CIL has extensive travel training experience with youth and is already a West County partner. In addition, Marin Transit has contracted with a local non-profit organization to provide two-session "tech trainings" to seniors in the county.

## What are the next steps?

Partners could plan for these next steps through the West County Mobility Management meetings. They could request further information from Emeryville, Fremont, and Marin.



#### **#3: INVESTIGATE ROLE OF RIDE-HAILING CONCIERGE SERVICE**

## What is it?

Ride-hailing concierge platforms enable program sponsors to provide ride-hailing trips (on Lyft and Uber) to individuals without smartphones, and offer organizations the opportunity to manage and pay for rides for their customers and clients. There are several ride-hail concierge products now available, which include:

- Lyft Concierge
- Uber Central
- GoGoGrandparent
- Arrive Rides

Lyft Concierge is a Lyft product and relies on the Lyft network of drivers to provide curb-to-curb service. Akin to Concierge, Uber Central relies on the Uber network of drivers. GoGoGrandparent and Arrive Rides are third party services that arrange rides through providers like Uber and Lyft.

For organizations, the platforms enable a staff person to request on-demand or prescheduled rides on behalf of their clients, which can be billed to one central account or to customers directly.



Neither Uber nor Lyft drivers provide door-to-door service, except those specially trained through the UberAssist<sup>2</sup> program (available in limited markets). While Uber and Lyft drivers are expected to accommodate folding wheelchairs, scooters, canes, walkers, and other small assistive devices, they only offer motorized wheelchair-accessible rides in limited markets. Further, they cannot assist riders in physically getting into or out of the vehicle.

Both Arrive Rides and GoGoGrandparent pass on the responsibility of liability to the ride-hailing companies, which provide different levels of coverage for drivers and riders depending on the status of a ride.<sup>3</sup> Funding partners may want to consider an indemnity provision in their agreement with the service provider.

Fixed-route transit agencies face more stringent expectations from the FTA regarding equity when using ride-hailing concierge platforms. They are supposed to ensure equitable service for people using mobility devices, or who have difficulty with smart phones, or using the current payment options. Many transit agencies also have strong liability concerns. For these reasons, many pilot programs are overseen by a city or non-profit organization instead.

## What need does it solve for West Contra Costa County?

West Contra Costa County currently has no reliable public source of same-day transportation for seniors and people with disabilities who cannot access public transit. Concierge platforms would address this gap and can be tailored to target specific trip types (e.g. medical, shopping, or within certain geographic or temporal boundaries).

Due to the closure of the Doctors Medical Center, stakeholders report an increase in trip needs to destinations outside of West County such as Oakland or Martinez, suggesting there may be a pilot opportunity focused on medical trips. Alternatively, cities could define eligible trip purposes individually, recognizing that limiting trip purpose can help reduce program costs, but also reduces the clarity of the program for users. Note that Uber and Lyft offer wheelchair-accessible vehicle service only in limited markets and with limited availability. Therefore, this program would be focused primarily on ambulatory users or those with foldable mobility devices.

## Who would be appropriate implementation partners?

There are two basic needs to initiate the program: funding and dispatcher staff. In regards to funding, potential partners are WCCTAC and CCTA (e.g. Measure J). Dispatch staff (individuals who take requests, enter them into the platform, and serve as a point-of-contact for riders) would likely have to come from a local non-profit. However, dispatchers could also come directly from an implementing partner, such as a dialysis clinic or senior center, or could be hired by an entity like WCCTAC and work remotely. Also Arrive Rides and GoGoGrandparent both offer elements of a more specialized call center for an additional cost than Lyft Concierge and Uber Central.

<sup>&</sup>lt;sup>2</sup> <u>https://www.uber.com/toronto-drivers/services/uberassist-faq/</u>

<sup>&</sup>lt;sup>3</sup> See <u>https://help.lyft.com/hc/en-us/articles/115013080548</u> and <u>https://www.uber.com/drive/insurance/</u>



Further, given that Whistlestop in Marin County currently runs a pilot Lyft Concierge platform (see "Are there any local examples?" below), they may be an appropriate administrator of the program for West Contra Costa County if funding becomes available.

## How much does it cost?

Cost depends on the platform and the level of subsidy for rides. Demand and cost can be managed by limiting trip purpose (e.g. medical trips) or the number of available trips per person in a certain time period. A pilot or phased roll-out would be advisable to determine demand.

Lyft Concierge and Uber Central charge no fee beyond the ride fares, which vary by product and market and are

Figure 5-1 Concierge	Fees for	Third Party
Platforms		

Platform	Fee Structure
Arrive Rides <sup>4</sup>	<b>Ride Fare:</b> Determined by Uber or Lyft
	<b>Concierge Fee:</b> \$10/month base fee \$5/trip (\$10/trip after hours)
GoGoGrandparent (Bay Area)⁵	<b>Ride Fare:</b> Determined by Uber or Lyft
	<b>Concierge Fee:</b> \$0.19 per minute

based on a combination of trip distance and time. As third party platforms, both GoGoGrandparent and Arrive Rides charge a service fee on top of the ride fare.

The tables on the next page estimate what a platform like this might cost for occasional West Contra County same-day trips, assuming the funding partner funds both the concierge service as well as the ride fares themselves. Estimates are based on several assumptions regarding the total annual trips taken (1,343 or one percent of the annual passenger trips taken in the WCCTAC jurisdiction in FY 15-16), the average trip distance (6 miles), and the average trip length (14.4 minutes based on an average 25 miles per hour speed). In summary, using platforms provided by Lyft or Uber directly will reduce costs and provide a summary dashboard to the program administrator.

<sup>&</sup>lt;sup>4</sup> <u>http://arriverides.com/pricing/</u>

<sup>&</sup>lt;sup>5</sup> Check pricing and availability at <u>https://gogograndparent.com/</u>

Lyft Concierge (Lyft Classic Trips)	
Pickup	\$1.50
Service Fee	\$2.00
Per Mile	\$0.91
Per Minute	\$0.15
Total Annual	\$14,934

#### Figure 5-2 Estimated Annual Costs for Concierge Options

Uber Central (UberX Trips)		
Pickup	\$1.50	
Booking Fee	\$2.00	
Per Mile	\$0.91	
Per Minute	\$0.15	
Total Annual	\$14,934	

https://www.lyft.com/fare-estimate

https://www.uber.com/fare-estimate/

Arrive Rides and GoGoGrandparent		
Additional Annual Costs	\$6,000-\$24,000	
"Pricipa" on https://gogggrandparent.com/ and http://arriverides.com/pricipa/		

"Pricing" on https://gogograndparent.com/ and http://arriverides.com/pricing/

Prices were current at the time the report was written but are subject to change.

## Are there any local examples?

Yes. Whistlestop is a Marin-based non-profit that provides wheelchair-accessible transportation for seniors and disabilities. It is Marin Transit's primary ADA paratransit provider (Marin Access) and also serves the needs of organizations like the San Francisco Institute on Aging and certain medical clinics. In mid-2017, Whistlestop initiated a six-month pilot program using Lyft Concierge. With funding from a private grant, Whistlestop partners with a Marin-based medical clinic to provide free as-needed rides for patients going to and from medical appointments. When a patient indicates difficulty accessing appointments due to lack of transportation, clinic staff send information about the patient and the appointment to Whistlestop dispatcher remains the patient's primary point-of-contact throughout the ride experience. Initial results indicate a reduction in missed appointments and positive feedback from customers. Whistlestop expects to release an evaluation report in January 2018.

Secondly, though not currently in service, note that GoGoGrandparent was a respondent to Richmond's 2017 Paratransit RFP.

## What are the next steps?

The implementation process for a ride-hailing concierge can be fast. The time consuming components involve identifying funding and staffing, and preparing West County's existing mobility managers (e.g. municipal travel trainers) for training partners and individuals on the program.

#### West Contra Costa Transportation Advisory Committee



**#4: EXPAND VOLUNTEER DRIVER PROGRAM IN WEST COUNTY** 

## What is it?

Easter Seals Project Action (ESPA) defines volunteer driver programs as a "network of volunteers that provides one-way, round-trip, and multi-stop rides. These programs are provided free of charge, on a donation basis, through membership dues, or at a minimal cost, and typically have an eligibility process and advance reservation requirements." The National Volunteer Transportation Center provides a list of common characteristics of volunteer driver programs that illustrate the different ways volunteer driver programs can be operated:

- Drivers (paid and/or volunteer)
- Vehicles (owned by organization and/or volunteer)
- Staff (paid and/or volunteer)
- Ride Scheduling (staff and/or driver)
- Organization (menu or free standing)
- Data Management (high tech, low tech, no tech)
- Insurance (full, some, no coverage)
- Service area (defined or flexible)

Mobility Matters, a non-profit organization serving Contra Costa County, offers a volunteer driver program known as Rides for Seniors. There are two models of volunteer driver programs that are being recommended for West Contra Costa County to supplement Rides for Seniors.

#### A. Traditional Volunteer Driver Program

The first model would be similar to the program currently being provided by Mobility Matters, but that would be operated by a local West County non-profit organization. The purpose of implementing this model would be to address the challenges faced by Mobility Matters in serving a geographic area with different characteristics to that found in the core service area of that program.

#### B. TRIP Model Volunteer Driver Program

This model originated in Riverside County and has been replicated in numerous locations throughout the country. Riverside's TRIP program is a self-directed volunteer recruitment model, that was established in 1993 by the Riverside County Transportation Commission and Office on Aging. This resulted in the creation of a non-profit organization called Independent Living Partnership.

The unique model they developed involves friends and neighbors of seniors driving their own vehicles. The program offers consumers recruitment tips and coaching for communicating with drivers. Trips are scheduled by riders and drivers and drivers are offered mileage reimbursement by the program through the rider. Offering the mileage reimbursement, which not all drivers accept, empowers the consumer to request help without the reluctance they might have in a more informal request.



In order to be eligible for TRIP, the program does a careful assessment of applicant capabilities and needs. Riders must be unable to ride transit or reside in an area where it is unavailable; and they must not have other sources for rides, including family support, or the ability to pay for Lyft or Uber, or taxis. In an annual survey riders have reported having no car available, no family to help, difficulty walking, inability to use a bus or van, and feeling in danger of falls. Many also cited inability to pay transit fares, impairment from prescribed medications, frailty, weakness and vision problems.

## What need does it serve for West Contra Costa County?

Despite the broad array of non-solo driving transportation options available in West Contra Costa County, there remain mobility gaps that can be addressed by a volunteer driver program. In particular this kind of program can serve people who no longer drive, or do not have access to an automobile, but need door to door – and sometimes door through door – service that a volunteer driver can provide, at times on a same day basis. Paratransit does not always fill this need for seniors, particularly those who are not ADA-eligible. Also, the fixed-route transit agencies have noted that they are experiencing driver shortages. This kind of service is therefore ideal for more frail individuals who cannot wait outside, may need a stabilizing arm, help with a jacket or carrying groceries, etc. This program is also well-suited for certain medical trips, for example when someone needs to stop and pick up a new prescription before going home, or go to a facility in another county for specialized treatment.

## Who would be appropriate partners?

For Model A, a broad range of partners could be involved in establishing and operating the program, including faith-based organizations and social service agencies. For the TRIP program, a higher level agency such as the Area Agency on Aging or WCCTAC would be the preferred option, given the more substantial infrastructure that will likely need to be in place.

## How much does it cost?

The cost of traditional volunteer driver programs varies substantially, but is often more than stakeholders generally assume due to the labor-intensive administrative functions. In addition, some programs used paid staff to provide a portion of their trips as this can be cheaper than locating and recruiting drivers for all program hours. To provide a high-level estimate of potential program costs, based on volunteer driver program costs in Alameda County, the cost per rider can be in the \$20 to \$30 range.

In Riverside County, the Independent Living Partnership offers start-up assistance for the TRIP model. This non-profit agency has developed a cloud-based web application to administer, manage, and report comprehensive data for TRIP model services. There is an annual subscription cost of less than \$900, which includes training staff on the Riverside TRIP model. Programs will have additional costs for staffing (unless TRIP administers), logistical costs, and mileage reimbursements. The organization estimates that the average cost per trip using this model is approximately \$6, so total program costs would depend on the anticipated trip volumes.



## Are there any local examples?

As stated previously, Mobility Matters operates a limited volunteer driver program in West Contra Costa County. In FY 2015-16, Mobility Matters provided 259 one-way trips and had eight registered clients in West Contra Costa County. A three month snapshot in 2017, provided by Mobility Matters, shows 10 clients and 85 trips. Many of the volunteers providing these trips come from Central or East County, rather than West County. Mobility Matters also provides some trips using paid staff.

In the adjoining counties, there is a comprehensive program in Solano County called Faith in Action, and in Alameda County, there are a number of larger programs. These include VIP Rides in south Alameda County, VAST in the Tri Valley, American Cancer Society Road to Recovery, and Drivers for Survivors.

## What are the next steps?

WCCTAC will need to make a decision about which of the two models is more feasible for West County. Based on this decision, the agency can choose to either solicit interest from a local non-profit organization or work with the Area Agency on Aging to design a TRIP program. The agency would also need to determine if this new program is going to operate as a one to two year pilot program, or if funding is available for the longer-term.

Based on previous experience, success of the TRIP model has proven to be dependent on leadership, development of funding, skills of program staff, and organizational support of the program. These should all be assessed before the agency makes a decision to pursue this option. If the TRIP model is adopted, WCCTAC should contact "The Independent Living Partnership" to enter an agreement for start-up assistance.



## **LONG-TERM STRATEGIES**

#### #5: ESTABLISH COMPREHENSIVE WEST COUNTY MOBILITY MANAGEMENT PROGRAM

## What is it?

...

Mobility management services cover a wide range of activities, such as travel training, coordinated services, trip planning, brokerage, and information and referral. Some mobility management services are closely related to information and referral, but go further by providing more individually tailored information and providing service linkage. Where available, mobility management is an ideal "entry point" for seniors and people with disabilities to the range of transportation resources available. Should funding become available, WCCTAC could implement these mobility management strategies:

- West County Mobility Manager
- West County Call Center
- West County Travel Training

Additional and ambitious long-term vision could lead to more extensive mobility management options. These could include a one call/one click service with centralized dispatch, eligibility, and funding aggregation/accounting services. Brokerages that oversee this service could be operated by a non-profit organization (which could be founded for this purpose) in West County, or possibly for all of Contra Costa County. Examples of similar non-profit comprehensive brokerages include San Diego FACT, San Luis Obispo Ride-On, and Portland's RideConnection. Another potential longer-term strategy, resulting from concerns raised in strategy #1, would be the creation of one West County service provider for all non-ADA trips.

## What need does it solve for West Contra Costa County?

Many stakeholders noted concerns during outreach that programs were too "siloed" and/or confusing. At the same time they expressed concern that West County is different from the rest of Contra Costa County, yet there is concern about missing coordination opportunities with the rest of the County. Mobility Matters is a non-profit organization based in Lafayette, but serving all of Contra Costa County, that offers a toll-free information line that answers questions and refers consumers to the transportation provider that matches their mobility needs. A West County Mobility Manager could take steps towards implementing a centralized call center offering more in-depth mobility management, such as more West County-specialized information, assistance registering with services, or a direct connection to a variety of transportation providers. West County could lead the way for Contra Costa County.

There is also interest in having a full-time West County travel trainer. CIL did not receive the full FTA 5310 funding they requested, which would have provided for that position.



## Who would be appropriate implementation partners?

WCCTAC and the cities would need to discuss who should apply for funding for a Mobility Manager and where that office/person would be located. It is unlikely that the transit agencies would have the capacity to take the lead on an application, but they have experience with FTA funds and may be able to advise.

Creation of a centralized call center would benefit from coordination with Mobility Matters. They could provide helpful information about operating an information and referral line, and also retain a connection to the rest of the County. Mobility Matters has communicated with 2-1-1, but do more coordination with the Area Agency on Aging helpline.

The Center for Independent Living (CIL) has taken the lead on earlier travel training efforts and would be an obvious partner for the future.

## How much does it cost?

It is difficult to estimate cost for high-level future programs, however the most recent FTA 5310 awards provide some examples. Sonoma County received a grant to cover continued support for countywide coordination: expanded partnerships, integration of non-emergency medical trips, outreach and survey, individualized trip planning; information and referral, and travel training – for a total program cost of \$130,000. CIL's partial grant award for travel training was for a total program cost of \$200,000. These grants cover approximately two years.

## Are there any local examples?

Both Marin Transit and Transdev/SF Paratransit have hired Mobility Managers within the last few years. The Marin manager, Paul Branson, implemented a number of new programs and oversight was eventually absorbed back into Marin Transit and Whistlestop staff.

Solano Mobility is a centralized call center that was built on a commuter information service. Sonoma Access was initiated by Santa Rosa Transit staff, and Eden I&R in Alameda County is building a more in-depth one-call one-click service based on 2-1-1.

#### What are the next steps?

Stakeholders need to discuss roles in anticipation of applying for future funding. Implementing previously recommended coordination strategies will better position the applicants to receive funding. WCCTAC should also discuss CIL's plans for the partial FTA 5310 funding they did receive.

#### #6: EXPLORE INVESTING IN MICROTRANSIT PLATFORM FOR SAME-DAY TRIPS

## What is it?

While the term "microtransit" is new, flexible and demand-response transit systems have been offered by transit agencies across the U.S. for many years. In our experience, the primary motivations for implementing these services include:

- To reduce the cost of providing ADA Paratransit and/or provide a same-day option
- To provide mobility in low-density environments otherwise difficult to serve by fixed-route transit, including feeder service to high-capacity trunk lines
- To provide mobility at lower demand times of day
- To test and/or generate demand for potential future fixed-route service
- To serve areas otherwise difficult to serve with larger vehicles
- To reduce single-occupancy vehicle travel for short trips

Newer providers use state-of-the-art dispatching and communications technologies, and typically sell software products rather than deliver transit services directly, but many of the same principles for what makes microtransit a feasible option for same-day transportation for seniors and people with disabilities still apply.

In West County, a microtransit service might address needs for both specialized as well as general public populations. The idea would be to link an existing provider's network of vehicles and drivers with a dynamic dispatching software platform for demand-response trips. This service could also apply to the longer-term strategy listed previously of creating one West County service provider for all non-ADA trips.

## What need does it solve for West Contra Costa County?

Similar to a ride-hailing concierge service, the primary benefit to West Contra Costa of a microtransit solution would be the introduction of a same-day transportation option. It also offers the opportunity to use lift-equipped vehicles, expanding the customer base to those with motorized wheelchairs or other large mobility devices unable to be transported by Uber and Lyft in most markets. To increase the potential market for microtransit, and thereby increase the feasibility for West Contra Costa County, program parameters could also be expanded to include trips for members of the general public (beyond currently eligible paratransit passengers). These trips may be less suitably made by fixed-route transit in less dense areas of WCCTAC's jurisdiction.

Unlike a ride-hailing subsidy program, microtransit solutions typically focus on a specific geographic area. Therefore, this solution may be less effective at serving a generalized set of needs and rather tailored for specific trips (e.g. first/last-mile, medical destinations, or shopping centers) unless a West County area-wide program could be supported.



## Who would be appropriate implementation partners?

Existing private sector microtransit providers typically sell scheduling and dispatching software to transit providers, who are then ultimately the operators of the system (using agency vehicles and drivers). The software package typically includes a customer-facing app, a driver app, and an administrator app for live monitoring of transit performance. Some of these companies include Via, DemandTrans, TransLoc, Ridecell, and DoubleMap.

In the Bay Area, two transit agencies have piloted such a service—AC Transit (using DemandTrans software) and VTA (using Ridecell software). AC Transit's Flex service currently operates in Newark and Castro Valley.<sup>6</sup> As such, AC Transit may be a viable operating partner for a West Contra Costa microtransit pilot. WestCAT, whose service area overlaps, may also be a candidate.

## How much does it cost?

Exact costs to license microtransit software would be determined through a formal solicitation process. The primary costs are operational—drivers' salaries and ongoing maintenance of the fleet. In the case of fixed-route replacement, there may be some opportunities for cost savings due to a reduction in vehicle size or fleet size. In the case of AC Transit's pilot, planners report: "The permanent elimination of Line 275 and continuation of Flex service is cost-neutral in Newark...the additional cost of the tablet computers and hardware, as well as the software and support provided by DemandTrans, has been offset by the lower operation and maintenance costs of the 24-foot cutaways operating on Flex compared to the 30-foot diesel buses previously operating Line 275."<sup>7</sup> It is unclear how smaller vehicles reduce operation and maintenance costs, unless the savings apply in procurement.

## Are there any local examples?

Yes. AC Transit currently pilots Flex—a microtransit service being tested as a replacement for Line 275 in Newark, Castro Valley, and Fremont.<sup>8</sup> It is open to the general public, and individuals can book rides to or from designated bus stops through any internet-enabled device or through AC Transit's call center. All vehicles can accommodate mobility devices.

The AC Transit Board of Directors approved the continuation of the Flex service at the December 23, 2017 meeting. Line 275 will be eliminated.

## What are the next steps?

The first step would be to determine the feasibility of leveraging AC Transit or WestCAT as an implementation partner. Otherwise a vendor with appropriate vehicles

<sup>&</sup>lt;sup>6</sup> <u>http://www.actransit.org/flex/</u>

<sup>&</sup>lt;sup>7</sup> AC Transit Staff Report, "Line 275/Flex Service Public Hearing." November 8, 2017. Available at <u>http://www.actransit.org/wp-content/uploads/board\_memos/14-</u> 247a%20Line%20275%20Flex%20Serv.%20PH.pdf

<sup>&</sup>lt;sup>8</sup> Ibid.



would need to be identified separately. Additional analysis would be required to identify feasible locations for serving the needs of seniors and people with disabilities, as well as providing a service relevant to a general public audience. Eventually, WCCTAC could issue an RFI to obtain specific information about technology costs and capabilities.



#### #7: SUPPORT INCREASE IN AVAILABLE FUNDING FOR TRANSPORTATION FOR SENIORS AND PEOPLE WITH DISABILITIES

## What is it?

Consider a future ballot measure, similar to 2016's Measure X sales tax measure, to increase sustainable funding for seniors and people with disabilities. Currently, Measure J brings in over \$1.7 million into West County for transportation for seniors and people with disabilities.

Measure X would have increased the sales tax 0.5 percent for 30 years to fund transportation improvements, essentially doubling the current funding. Among the programs included in the expenditure plan were enhancing bus/transit including for seniors and people with disabilities, which would have received 4% of the funding (in addition to the 5% currently received from Measure J). Accordingly current funding would have increased approximately 80%. Measure X was projected to provide \$2.9 billion total of local funding over 30 years.

In California, 24 local county transportation agencies have passed voter-approved transportation sales tax measures. These agencies work with the California Transportation Commission, the California Department of Transportation, elected officials as well as other public and private sector interests to implement their Transportation Expenditure Plans (TEPs).

Other funding opportunities should be pursued as opportunities arise. Federal and Regional options include FTA 5310 and Lifeline funding, while State level examples include the recent Regional Measure 3, Senate Bill 1, Caltrans Sustainable Communities Planning Grants, and future greenhouse gas reduction funding opportunities.

## What need does it solve for West Contra Costa County?

Additional sustainable funding would be necessary to implement the suggested longterm strategies. Furthermore, coordination and efficiency improvements in the absence of increased revenues will not allow accommodation of the projected growth in demand. Increased revenues are a necessity.

## Who would be appropriate implementation partners?

All previously listed stakeholders (CCTA, WCCTAC, Contra Costa County, service providers, consumers, etc.) would need to assist in crafting/refining a new sales tax measure and providing information about it to the public.



## How much does it cost?

The TEP for Measure X was prepared in 2016 and could likely be updated rather than requiring a whole new TEP to be created. It would be instructive to look at any analysis or market research on why Measure X did not pass.

## Are there any local examples?

Alameda County recently passed Measure BB, a sales tax measure augmentation, in 2014 after not passing by a minimal margin in 2012. Measure BB was unusual in that it passed in a non-presidential election year. Alameda County is also unique in allocating ten percent of funds to transportation for seniors and people with disabilities.

In 2016, Monterey County passed their Measure X, which included the Senior & Disabled Transportation Services Program. The purpose of this program is to increase transportation services for seniors and persons with disabilities to support their ability to live independently in their homes and communities. Per Measure X policies, the program is intended to fund non-profit transportation services to support seniors and persons with disabilities. The goals are to give seniors more transportation options, support independent travel by people with disabilities, and provide safer and more reliable senior transportation services. The program funding allocation is \$15 million over 30 years, which is approximately \$500,000 per year.<sup>9</sup>

## What are the next steps?

Stakeholders are encouraged to discuss options for funding solutions with the WCCTAC and CCTA Boards, and the Contra Costa County Board of Supervisors.

<sup>&</sup>lt;sup>9</sup> Transportation Agency for Monterey County. <u>http://www.tamcmonterey.org/measure-x/programs-projects/senior-disabled-transportation-program/</u>



## **COST IMPLICATIONS**

#### Figure 5-3 Cost Implications for Short and Long Term Strategies

Strategy	Relative Cost \$ = Lowest Cost \$\$\$\$ = Highest Cost
#1: Better Coordination between ADA-Mandated and City Paratransit Programs	\$
#2: Create a Travel Orientation Program	\$\$
#3: Investigate Role of Ride-Hailing Concierge Service	<b>\$\$\$\$</b> Dependent on operational model
#4: Expand Volunteer Driver Program in West County	\$\$
#5: Establish Comprehensive West County Mobility Management Program	\$\$\$
#6: Explore Investing in Microtransit Platform for Same-Day Trips	<b>\$\$\$\$</b> Dependent on operational model
#7: Support Increase in Available Funding for Transportation for Seniors and People with Disabilities	\$

# Chapter 6 NEXT STEPS

WCCTAC and the Measure J transportation providers have a unique opportunity to address upcoming transportation challenges for seniors and people with disabilities. West Contra Costa County offers services from a mixture of transit, private transportation, ADA-mandated paratransit, city-based paratransit programs, and non-profit organization partners. It is also a diverse area comprised of urban, suburban, and rural communities. One of the biggest challenges West County faces moving forward is striking a balance between meeting West County needs but still coordinating and collaborating with the whole of Contra Costa County.

WCCTAC can position West County to meet this challenge by working with partners to increase coordination and cooperation within the area and by supporting new solutions to some of the most urgent needs, such as improving the City of Richmond program, and increasing access to medical trips and travel training.

As noted earlier, coordination "can range from sharing passenger trips and vehicles to collaborating on facilities, training, purchasing, or maintenance. Fully coordinated services may evolve into an integrated brokerage in which one entity schedules and collects payment for trips performed by several providers or into full consolidation of several transportation services under one agency." <sup>1</sup> When discussing and/or planning coordination activities it is necessary to be explicit about what each partner means.



WCCTAC and West County stakeholders should review and

move forward with some or all of the recommended short-term strategies. Visible improvements in coordination, increased travel training, and potential access to ride-

<sup>&</sup>lt;sup>1</sup>National Center for Mobility Management. <u>https://nationalcenterformobilitymanagement.org/by-topic/coordination/</u>



hailing and volunteer driver trips would provide a strong basis for upcoming planning and funding opportunities.

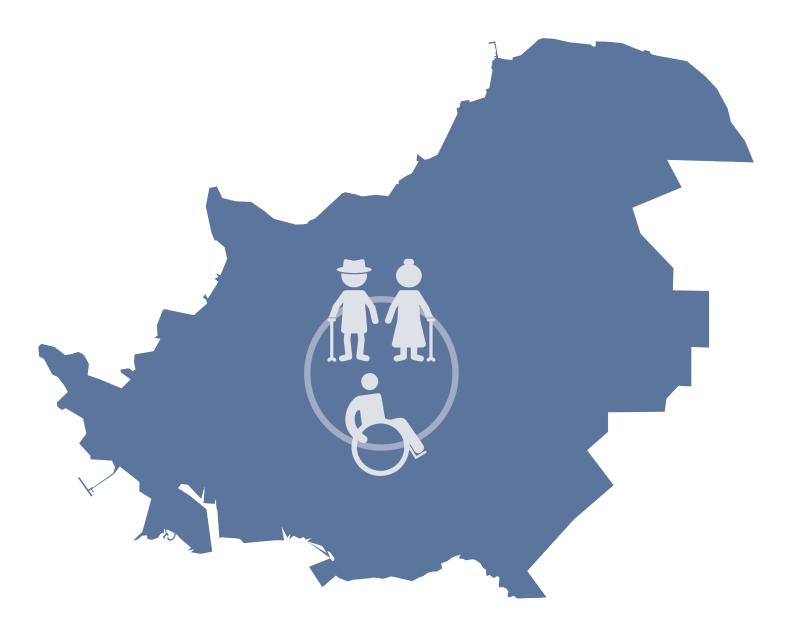
Regarding planning, Contra Costa County's proposed Measure X Transportation Expenditure Plan included a proposed Accessible Transit Study. On September 19, 2017, the County Board of Supervisors received a white paper addressing the issues and noting that completion of the Study should still be considered.<sup>2</sup> The white paper also notes this WCCTAC Study.

In October 2017, the Contra Costa Transportation Authority (CCTA) applied for a Caltrans Sustainable Communities Planning Grant for an Accessible Transportation Strategic Plan. Unfortunately the grant was not funded, but CCTA may apply again in 2018. WCCTAC's research and implementation efforts could contribute greatly to a future Contra Costa Accessible Transportation Study.

Implementation of long-term strategies would likely depend on access to increased sustainable funding. This will be necessary to establish a comprehensive mobility management program, either in West County or as part of a Contra Costa County program. It would also be necessary to pilot new emerging mobility-type strategies, such as a Microtransit Platform for a shuttle to meet some same-day trip needs. Support of funding for these types of programs is also a long-term strategy.

<sup>&</sup>lt;sup>2</sup> Contra Costa County. <u>http://www.contracosta.ca.gov/6131/Accessible-Transit-Services-Resources</u>





For more information, contact:

Joanna Pallock WCCTAC Project Manager (510) 210-5934 jpallock@wcctac.org

Prepared by



This Page Intentionally Blank



TO: WCCTAC Board

MEETING DATE: February 23, 2018

FR: Leah Greenblat, Project Manager

**RE:** STMP Nexus Study Update: Draft Projects for Consideration

#### **REQUESTED ACTION**

Review and provide feedback on the February 15, 2018 Draft Projects for Consideration memo, which includes an attached draft project list.

#### **BACKGROUND AND DISCUSSION**

In December 2017, the consultants for the Subregional Transportation Mitigation Program (STMP) Nexus Study Update (Julie Morgan and Francisco Martin of Fehr and Peers) reviewed the STMP Existing Conditions and Growth Projections with the WCCTAC Board. These memos are still available on the WCCTAC website under the 2017 Meeting Archive for meeting agendas (<u>http://www.wcctac.org/events/view/533</u>). At that time, the Consultants sought guidance from the Board on criteria to use to identify potential projects for an updated STMP project list. After working closely over the last few months with WCCTAC staff and TAC, the consultants have now prepared a memo explaining the process used for developing the draft project list. The memo includes the TAC recommended draft project list, as an attachment.

To better illustrate the next steps in the process, staff has included the West County STMP Process flowchart. Following the establishment of a draft project list, the Consultants will use that list to conduct the nexus analysis, which determines how much of the future development in each member jurisdiction is attributable to the cost of these projects. Subsequently, the consultants will review the potential, foreseeable funding from other sources for these projects. They will then calculate the maximum potential fee that could be charged to developers. If the Board decides that the maximum fee is too high, then an iterative process begins where the Board can make adjustments to the fee levels and/or the project list until it settles upon the final fee level it wishes to charge. We anticipate that the consultants will return to facilitate this discussion at the Board's July meeting.

#### ATTACHMENT:

- A. West County STMP Process flowchart
- B. February 15, 2018 Fehr and Peers Draft Projects for Consideration memo with draft project list attachment

# West County STMP Process



🔶 Input by Technical Advisory Committee (TAC) and the Board

9A-1

# Fehr / Peers

## DRAFT TECHNICAL MEMORANDUM

		OK17-0177
Subject:	West County STMP Update: Draft Projects for Consideration	
From:	Francisco Martin and Julie Morgan, Fehr & Peers	
То:	Leah Greenblat and John Nemeth, WCCTAC	
Date:	February 15, 2018	

The West Contra Costa Subregional Transportation Mitigation Program (STMP) is a development impact fee program that generates funds for regional and subregional transportation improvement projects. The STMP was first adopted in 1997, and an updated nexus study was prepared in 2005. The current effort is to update the program by completing a new nexus study; the following tasks have been reviewed by the West Contra Costa Transportation Advisory Committee (WCCTAC) Technical Advisory Committee (TAC) and completed to date:

- Conducted a review of the 2005 nexus study, current fee levels, and fee program administration and compared its methods to current professional best practices<sup>1</sup>.
- Reviewed historical and projected housing and job growth in West County<sup>2</sup>. The WCCTAC TAC recommended a 0.9 percent annual housing growth rate and 1.2 percent annual job growth assumption for use in the nexus study update during the September 14, 2017 TAC meeting.
- Developed a set of filtering criteria that can be applied to proposed transportation projects in West County to define STMP-eligible projects<sup>3</sup>. The criteria were accepted by the TAC during the September 14, 2017 meeting.

<sup>&</sup>lt;sup>1</sup> The information is summarized in the technical memorandum titled *West County STMP Update: Review of Prior Nexus Study, Current Fee Levels, and Fee Program Administration* (Fehr & Peers, July 25, 2017).

<sup>&</sup>lt;sup>2</sup> The information is summarized in the technical memorandum titled *West County STMP Update: Review of Growth Projections* (Fehr & Peers, August 21, 2017).

<sup>&</sup>lt;sup>3</sup> The information is summarized in the technical memorandum titled *West County STMP Update: Potential New Project List Criteria* (Fehr & Peers, September 5, 2017).

Leah Greenblat and John Nemeth February 15, 2018 Page 2 of 6



• Prepared an Existing Conditions summary of current transportation operations along Routes of Regional Significance, existing transit services, and existing pedestrian and bicycle infrastructure to identify existing deficiencies<sup>4</sup>.

An important element of a nexus study is to identify the capital improvement projects that will be eligible to receive funds from the fee program. This memorandum presents an updated draft list of projects to be considered by the TAC. Note that the Mitigation Fee Act specifies that impact fees should be used to fund capital projects, and not for ongoing operating or maintenance costs; therefore, emphasis will be placed on defining a set of capital projects that achieve the regional goals of the STMP program.

## PROJECT LIST CRITERIA

There are many transportation needs in West County, and many projects have been considered or are in various phases of planning. To define projects that are consistent with the regional emphasis of the STMP program, the following criteria were considered and accepted by the TAC during the September 14, 2017 meeting.

As a first step, all STMP-eligible projects must meet the following criterion:

• Does the project have a reasonable expectation of implementation during the timeframe of the fee program (i.e., year 2040)?

Then, a project should meet at least one of the following criteria to be eligible for STMP funding:

- Does the project address the impacts of congestion on regional travel?
- Is the project located on a Route of Regional Significance?
- Does the project improve access to BART stations, transit centers or major transit hubs?
- Does the project increase transit ridership?
- Does the project improve bicycle or pedestrian access to transit?

Although the focus of the STMP project list is to identify improvements that serve regional travel needs by reducing congestion or increasing accessibility along Routes of Regional Significance and

<sup>&</sup>lt;sup>4</sup> The information is summarized in the technical memorandum titled *West County STMP Update: Review of Existing Conditions* (Fehr & Peers, September 6, 2017).



major transit facilities, it is important to note that projects that are not directly located on such routes may also be considered. Specifically, projects along other roadways that could indirectly improve regional travel or the operations of Routes of Regional Significance may meet one or more of the above criteria, and thus be STMP-eligible.

The WCCTAC Board received a presentation about these criteria on December 8, 2017, and had no comments or concerns.

## TAC RECOMMENDED DRAFT PROJECT LIST

The draft project list recommended by the TAC is presented in **Attachment A**. This list contains a combination of projects currently in the STMP, as well as projects that have been identified as potential additions to the STMP through the review of recent planning documents, the application of the project eligibility criteria described above, and feedback from the TAC. The following sections describe how this draft project list was developed.

#### CURRENT STMP PROJECT LIST

The current STMP provides funding for 11 projects that were the subject of the *2005 Update of the STMP* nexus study. These projects are varied, ranging from interchange improvements along Interstate 80 (I-80) and State Route 4 (SR 4), traffic/pedestrian/transit improvements along arterial corridors such as San Pablo Avenue and San Pablo Dam Road, parking and access improvements at transit stations (including BART and intermodal stations in Richmond and Hercules), and investments in completing the Bay Trail. Note that two projects, the Richmond Intermodal Station (original ID #1) and the Hercules Transit Center at the I-80/SR 4 interchange (original ID #10), have been completed and therefore have been removed from the draft project list.

For reference purposes, the approved filtering criteria were applied to the current STMP project list. Most projects met at least one of the criteria, with the following caveats.

 The Bay Trail Gap Closure project (ID #6) has limited relation to the criteria since only certain segments of the Bay Trail provide direct access to major transit services. Some transitfocused STMP projects, such as the Hercules Intermodal Transit Center and the Richmond Ferry Terminal, include elements to address gaps in the Bay Trail near those facilities. Other Bay Trail segments that fit the STMP project criteria could also be considered for inclusion. Leah Greenblat and John Nemeth February 15, 2018 Page 4 of 6



 The North Richmond Connector project (ID #9) does not appear to meet any of the criteria, unless it could be demonstrated that its function would be to reduce demand and regional congestion on Richmond Parkway, a designated Route of Regional Significance. This project was removed from the draft project list based on feedback from the TAC.

As part of the current nexus study update, the TAC and Board may decide to continue to include some or all of the remaining STMP projects in the updated fee program.

#### POTENTIAL ADDITIONAL STMP-ELIGIBLE PROJECTS

Fehr & Peers, in coordination with WCCTAC staff, developed a preliminary list of additional STMPeligible projects that meet at least one of the approved filtering criteria. These additional projects were identified by reviewing a number of planning and environmental clearance documents addressing West County's existing and future transportation needs. The potential additional projects were discussed with the TAC on November 16<sup>th</sup>, January 11<sup>th</sup>, and February 8<sup>th</sup>. TAC comments have been incorporated and are reflected in the TAC recommended draft project list presented in **Attachment A**. The set of comments provided by TAC members and the corresponding responses by WCCTAC and Fehr & Peers staff can be provided separately if requested. The following documents were reviewed to develop the preliminary draft project list:

- *Regional Measure 3 Expenditure Plan* (MTC, September 2017)
- 2016 Express Bus Study Update Final Report (CCTA, June 2017)
- 2017 Countywide Comprehensive Transportation Plan Public Review Draft (CCTA, May 2017)
- West Contra Costa High-Capacity Transit Study (WCCTAC, May 2017)
- 2015 Update of the Contra Costa Congestion Management Program (CCTA, December 2015)
- 2014 Comprehensive Transportation Project List (CCTA, March 2015)
- West County Action Plan for Routes of Regional Significance (CCTA, January 2014)
- BART Sustainable Communities Operations Analysis (BART, June 2013)
- West Contra Costa Transit Enhancement and Wayfinding Plan (WCCTAC, October 2011)
- 2009 Contra Costa Countywide Bicycle and Pedestrian Plan (CCTA, October 2009)
- Various planning and environmental documents completed in the past several years and available on agency websites, including the following:
  - Final Hercules Safeway Project Transportation Impact Assessment (City of Hercules,
  - Administrative Draft San Pablo City Hall Site Reuse Project Transportation Impact Assessment (City of San Pablo, June 2017)

Leah Greenblat and John Nemeth February 15, 2018 Page 5 of 6



- San Pablo Avenue Complete Streets Study Feasibility Report (Contra Costa County Public Works, April 2017)
- Administrative Draft West County Health Center Transportation Impact Analysis (Contra Costa County, April 2017)
- Draft CEQA Initial Study/Mitigated Negative Declaration Goodrick Avenue Bay Trail Gap Closure Project (City of Richmond, January 2017)
- CVS/Pharmacy & Wireless Communication Facility Relocation Initial Study (City of Pinole, October 2015)
- o South Richmond Transportation Connectivity Plan (City of Richmond, July 2015)
- Bay Walk Mixed-Use Project Final Initial Study and Mitigated Negative Declaration (City of Richmond, July 2015)
- o Pinole Gateway Shopping Center Initial Study (City of Pinole, January 2015)
- San Pablo Avenue Specific Plan (City of El Cerrito, December 2014)
- Final Sycamore Crossing Transportation Assessment (City of Hercules, November 2014)
- Final Environmental Impact Report San Pablo Avenue Specific Plan (City of El Cerrito, August 2014)
- Richmond Central Project Initial Study Checklist Public Review Draft (City of Richmond, April 2014)
- Draft Environmental Impact Report Bottoms Property Residential Project (City of Richmond, March 2014)
- *Final Report for the San Pablo Avenue Complete Streets Study* (Cities of Richmond and San Pablo, September 2013)
- o City of Richmond Bicycle Master Plan (City of Richmond, October 2011)
- Ohlone Greenway Master Plan (City of El Cerrito, June 2009)

Fehr & Peers reviewed the documents listed above and identified an initial list of capital projects that were either located on a Route of Regional Significance or could indirectly improve operations on such Routes. This initial screening process identified more than 150 projects. Fehr & Peers then removed duplicative projects, consolidated projects that contained similar elements based on project descriptions, and applied the approved filtering criteria, thereby developing a preliminary draft list of 39 new projects, in addition to the 11 projects on the current STMP list.

Leah Greenblat and John Nemeth February 15, 2018 Page 6 of 6



## DRAFT PROJECT LIST CONSIDERATIONS

The draft project list was discussed with the TAC at their meetings on November 16, January 11, and February 8. The TAC also took into consideration comments from the December 8 WCCTAC Board meeting, at which the Board expressed a strong consensus that the STMP should focus on sustainable transportation projects and on projects that primarily serve the travel needs of West County residents and employees, and should not emphasize projects that primarily benefit users from other regions. The Board views the STMP program as a good source of funds for planning and design activities that get projects shovel-ready and able to compete effectively for other sources of construction funding.

The conclusion of the TAC's discussions is a list of 18 projects presented in Attachment A, which the TAC has recommended to the Board for consideration. A table of TAC comments and responses can be provided separately if requested.

## NEXT STEPS

The TAC-recommended draft project list that is presented as Attachment A in this memo will be presented at the February 23<sup>rd</sup> Board meeting for review and approval.

Please contact Francisco Martin or Julie Morgan if you have any questions or comments.

### **Attachments**

Attachment A – TAC Recommended West County Draft STMP Projects

## **Attachment A**

# TAC Recommended West County Draft STMP Projects



This Page Intentionally Blank

		TAC RECOMMENDED WEST COUNTY DRAFT STM	AP PROJECTS				
				Total Project	Other Identified	Eligible STMP Funding	
ID	Project	Project Description	Document Reference	Cost Estimate	Funding	Allocation <sup>1</sup>	Sponsor(s)
Con	nplete Streets Projects						
	San Pablo Avenue Complete Streets Projects <sup>2</sup>	a.) Construct bike and pedestrian improvements along San Pablo Avenue from Rodeo to Crockett by reducing roadway from 4 lanes to 3 lanes plus Class I path.	Countywide Transportation Plan (2017), West County Transit Enhancement and	\$8,200,000			County
		b.) Construct bicycle and pedestrian improvements along San Pablo Avenue between La Puerta Road and Hilltop Drive. Including new sidewalk installation on San Pablo Avenue between Lancaster Drive and Robert Miller Drive on the east side, and on Robert Miller between San Pablo Avenue and Hilltop Drive, to improve pedestrian access to the Contra Costa College Transit Hub and the Hilltop Mall Area.	Wayfinding Plan (2011) West County Transit Enhancement and Wayfinding Plan	\$3,000,000			County Richmond
1		c.) Construct bike, pedestrian and transit improvements along San Pablo Avenue from Rivers Street in San Pablo to Lowell Avenue in Richmond.	Countywide Transportation Plan, San Pablo Bicycle and Pedestrian Master Plan (2017)	\$13,100,000			San Pablo
T		d.) Implement Complete Streets improvements along San Pablo Avenue including directional cycle track and other bicycle, pedestrian and transit	Countywide Transportation Plan, El Cerrito San Pablo Avenue Specific Plan	\$13,100,000			54117 4510
		improvements in El Cerrito.	(2014)	\$7,800,000			El Cerrito
		e.) San Pablo Avenue Class I Boardwalk between John Muir Parkway and Sycamore Avenue. Project is necesssary to provide pedestrian and transit access to a recently approved shopping center on San Pablo Avenue, across the street from the planned boardwalk.	West County Transit Enhancement and Wayfinding Plan	\$296,400			Hercules
		f.) Complete bicycle/pedestrian connection on San Pablo Avenue over Santa Fe Railroad tracks by upgrading the existing bridge or constructing new dedicated bicycle/pedestrian bridge.	Countywide Transportation Plan	\$16,000,000			Pinole
2	Appian Way Complete	Provide continuous sidewalks and bike lanes throughout the corridor. The project will also consider future/existing bus stop locations, on-street parking and sidewalk treatments, such as bulb outs and median refuge islands, while also improving access consistent with ADA. Project limits are along Appian Way in unincorporated El Sobrante between Allview Avenue and San Pablo Dam Road. Improvements in the City of Pinole will also					
	Streets Project <sup>2</sup>	be considered.	Countywide Transportation Plan	\$22,200,000			County, Pinole
	San Pablo Dam Road		2005 Update of the Subregional	+//			
3	Improvements in Downtown El Sobrante <sup>2</sup>	Revitalization of the downtown business district in El Sobrante including traffic calming, additional signals, pedestrian improvements, transit improvements, turn lanes, etc. that are identified in the Downtown El Sobrante Transportation and Land Use Plan (and subsequent documents).	Transportation Mitigation Program (STMP)	\$6,900,000			County
		Complete Stre	eets Project Category - Total Cost Estimate	\$77,496,400			
Oth	er Bicycle and Pedestrian	-Focused Improvements					
		Close Bay Trail gaps in West Contra Costa County along the following segments: 1.) 0.3-mile segment along Goodrick Avenue in Richmond.					
4	Bay Trail Gap Closure	<ul> <li>2.) 1.5-mile segment between Atlas Road and Cypress Avenue in unincorporated Contra Costa County.</li> <li>3.) 0.1-mile segment between Bayfront Park and Pinole Creek in Pinole.</li> <li>Projects listed above are key gap closures that can improve access to transit facilities near the Bay Trail.</li> </ul>	Countywide Transportation Plan	\$11,135,000			County, Pinole, Richmond
	Ohlone Greenway		Countywide Transportation Plan, Ohlone	\$11,155,000			Richhond
5	Improvements I-580/Harbour Way	Implement crossing, wayfinding, signing, lighting, safety and security, and landscaping improvements along Ohlone Greenway.	Greenway Master Plan (2009)	\$2,900,000			El Cerrito
6	Interchange Pedestrian & Bicycle Access Improvements	Improve pedestrian and bicycle crossings at the I-580/Harbour Way interchange ramps, to improve pedestrian and bicycle connections between waterfront (including future Ferry terminal) and central Richmond.	West County Transit Enhancement and Wayfinding Plan, South Richmond Transportation Connectivity Plan (2015)	\$386,500			Richmond
7	I-580/Marina Bay Parkway	Improve pedestrian and bicycle crossings at the I-580/Marina Bay Parkway interchange ramps. The following improvements may be considered: -Stripe and sign bike lanes along Marina Parkway, connect bike lanes to the Officer Moody Class I path at Meeker Avenue/Marina Bay Parkway intersection.					
	Interchange Pedestrian & Bicycle Access Improvements	<ul> <li>-Consider narrowing or removing travel lanes on South 23rd Street to provide a bicycle and pedestrian connection to downtown Richmond.</li> <li>-Stripe crosswalks at freeway ramps for pedestrian and bicycle travel across ramps.</li> <li>-Square the freeway off-ramps to slow speeds and improve sightlines between drivers and bicyclists/pedestrians.</li> </ul>	West County Transit Enhancement and Wayfinding Plan, City of Richmond Bicycle Master Plan (2011)	\$815,300			Richmond
	improvements		used Project Category - Total Cost Estimate				Richmond

	TAC RECOMMENDED WEST COUNTY DRAFT STMP PROJECTS						
ID	Project	Project Description	Document Reference	Total Project Cost Estimate	Other Identified Funding	Eligible STMP Funding Allocation <sup>1</sup>	Sponsor(s)
Tra	nsit and Station-Related I						
8	I-80 Express Bus Service (Short & Mid-Term Improvements)	Express Bus Service on I-80 from Hercules Transit Center south to Berkeley, Emeryville, Oakland, and expanded service to San Francisco, with intermediate stops at the Richmond Parkway Transit Center and a potential I-80/Macdonald Avenue Express Bus/BRT transit center. Expansion of park-and-ride lots and freeway ramp improvements could occur in the medium to long-term. A series of Richmond Parkway Transit Center Improvements may also include: -Improve pedestrian and bicycle crossings at the I-80/Blume Drive and I-80/Fitzgerald Drive intersections -New sidewalks and bicycle lanes providing access to the transit center.	West County High-Capacity Transit Study (2017), 2016 Express Bus Study Update Final Report (2017)	\$104,003,000			WCCTAC
9	Center	the corridor in West Contra Costa, including track improvements, drainage, fencing, safety improvements, etc. Future capital improvements could include preparation for ferry service.	West County High-Capacity Transit Study, Countywide Transportation Plan, 2005 Update of the STMP	\$51,000,000			Hercules
10	BART Extension (Planning & Conceptual Engineering Phases) from Richmond Station to Hercules <sup>3</sup>	BART extension from the Richmond BART Station to the City of Hercules. The Project will evaluate viable options and may consider a one-stop extension to the City of San Pablo. Only the planning, conceptual engineering and program level environmental clearance phases of the project are included.	West County High-Capacity Transit Study	\$56,000,000			WCCTAC
11		BRT on San Pablo Avenue approximating the existing 72R Rapid Bus route from downtown Oakland to the Richmond Parkway Transit Center and extending Rapid Bus from the Richmond Parkway Transit Center to the Hercules Transit Center. In the short-term, Rapid Bus Improvements could be extended to Richmond Parkway with service to Contra Costa College and Hilltop Mall and transit priority treatments introduced along the corridor. Extending Rapid Bus treatments north to the Hercules Transit Center and introducing bus-only lanes on San Pablo Avenue from El Cerrito del Norte north to 23rd Street could occur in the medium-term.	West County High-Capacity Transit Study	\$183,000,000			WCCTAC
12		23rd Street BRT from Richmond Ferry Terminal and UC Berkeley Richmond Field Station to Richmond BART/Capitol Corridor station, then continuing to Contra Costa College, with possible extension along San Pablo Avenue to Hilltop Mall and Hercules. Improvements to pedestrian facilities that enhance access to BRT stations are also assumed as part of this project.	West County High-Capacity Transit Study	\$116,000,000			WCCTAC
		a.) El Cerrito Plaza Station Modernization and Capacity Enhancements: Improve access, expand capacity, enhance placemaking, and address state-of-good repair issues at the 45-year old El Cerrito Plaza BART station. Include an improved kiss n' ride area, landscaping, new stairs and elevators to the platform, new station restrooms, and improved bus intermodal area with raised crosswalks.	El Cerrito Plaza and Del Norte Stations - Modernization Concept Plan (2013)	\$42,710,000			BART
13		<ul> <li>b.) El Cerrito Plaza BART Pedestrian &amp; Bike Safety and Access Improvements:</li> <li>Enhancements on streets between BART Station and Carlson Blvd, including improved pedestrian lighting, widened sidewalks, improved crosswalks, signal timing adjustments, wayfinding and signage, and upgraded bicycle facilities.</li> <li>c.) Richmond BART Pedestrian &amp; Bike Safety and Access Improvements:</li> </ul>	BART Walk and Bicycle Gap Study (2017)	\$1,200,000			BART, El Cerrito
		Enhancements on streets surrounding BART Station to improve station access and safety, including pedestrian lighting, widened sidewalks, improved crosswalks, signal timing adjustments, wayfinding and signage, and upgraded bicycle facilities.	BART Walk and Bicycle Gap Study	\$3,300,000			BART, Richmond
		d.) Richmond Crossover Project: Additional Crossover to allow quicker turnbacks, to utilize fleet more effectively, reduce conflicts in yard, and allow increased service frequency.	BART Sustainable Communities Operations Analysis (2013)	\$27,000,000			BART
14	Del Norte Area TOD Public Infrastructure Improvements	Planning, engineering, environmental studies, and construction of the public transportation-related improvements at the El Cerrito Del Norte BART station's Transit Oriented Development project. Funding will provide improvements including, but not limited to: new parking facilities; bicycle, pedestrian, and bus transit access improvements; signage; lighting; improvements to station access or station waiting areas; ADA improvements; improvements to adjacent streets, street crossings, or signals; and/or Ohlone Greenway improvements.	2005 Update of the STMP ated Project Category - Total Cost Estimate	\$25,000,000 <b>\$609,213,000</b>	\$7,100,000		El Cerrito

	TAC RECOMMENDED WEST COUNTY DRAFT STM	IP PROJECTS	
	Project Description	Document Reference	Total F Cost Es
ion	Improvements		
	Realignment of skewed 5-legged intersection as part of a bridge removal project that will enhance pedestrian, bicycle and future BRT access. The		÷

ID	Project	Project Description	Document Reference	Total Project Cost Estimate	Other Identified Funding	Eligible STMP Funding Allocation <sup>1</sup>	Sponsor(s)
ocal	Street and Intersection	' Improvements				· · · ·	
	San Pablo Avenue ntersection Realignment at	Realignment of skewed 5-legged intersection as part of a bridge removal project that will enhance pedestrian, bicycle and future BRT access. The project will also include street re-configuration, re-striping and possibly signal modification at this intersection.	Countywide Transportation Plan	\$14,400,000	\$9,500,000		San Pablo
		Local Street and Intersecti	ion Project Category - Total Cost Estimate	\$14,400,000			
16		Reconstruct the existing I-80/San Pablo Dam Road interchange (including modifications to the El Portal Drive and McBryde Avenue ramps) and provide improved pedestrian and bicycle facilities. The project will be completed in two phases. The first phase (under construction) will relocate the El Portal Drive on-ramp to WB I-80 to the north, extend the auxiliary lane along WB I-80 between San Pablo Dam Road off-ramp and El Portal Drive on-ramp, and reconstruct the Riverside Avenue pedestrian overcrossing. The second phase includes the construction of a new connector road on the west side of I-80 to connect SPDR to McBryde Avenue with a new bridge over Wildcat Creek, reconstructing the on- and off-ramps to SPDR, replacing the existing SPDR overcrossing with a 6-lane structure, and realigning Amador Street. Phase 2 is included in this STMP update.	Countywide Transportation Plan, 2005 Update of the STMP	\$80,750,000	\$9,200,000		San Pablo, CCT
17	I-80/Central Avenue nterchange Improvements (Phase 2)	Improve traffic operations at the I-80/Central Avenue interchange and along Central Avenue between Rydin Road and San Pablo Avenue. The project will be completed in two phases. The first phase will redirect left turns from WB Central Avenue onto WB I-80 to the adjacent I-580 EB on-ramp at Rydin Road during weekend peak hours; and will install traffic signals at the I-580 ramps. Construction of first phase will be completed in 2018. The second phase will increase the spacing between the signalized intersections east of I-80 by connecting Pierce Street and San Mateo Street, converting Pierce Street access at Central Avenue to "right-in, right-out," and relocating the traffic signal at Pierce Street/Central Avenue to the San Mateo Street/Central Avenue intersection. The second phase is included in this STMP update.	Countywide Transportation Plan, 2005 Update of the STMP	\$14,500,000	\$13,873,000		El Cerrito, Richmond, CC
18	I-80/Pinole Valley Road nterchange Improvements	The project may include the following improvements: -Improve merge onto the I-80 mainline from the EB Pinole Valley Road on-ramp to address vehicles accelerating uphill after stopping at ramp meter. -Widen Pinole Valley Road ramp-terminal intersections at I-80 to provide a dedicated right turn lane to the EB and WB I-80 on-ramps. -Pinole Valley Road/I-80 intersection crossing enhancements. Freeway and Interchan	Countywide Transportation Plan, West County Transit Enhancement and Wayfinding Plan nge Project Category - Total Cost Estimate Total Project List Cost Estimate				Pinole, CCTA

3. Timing of BART extension implementation may extend beyond 2040; however, the STMP could fund early planning and design tasks.

This Page Intentionally Blank



El Cerrito	February 2, 2018
Hercules	Mr. Randell Iwasaki, Executive Director Contra Costa Transportation Authority 2999 Oak Road, Suite 100 Walnut Creek, CA 94597
Pinole	RE: January WCCTAC Board Meeting Summary
	Dear Randy:
Richmond	The WCCTAC Board, at its meeting on January 26, 2018 took the following actions that may be of interest to CCTA:
San Pablo	<ol> <li>Elected Janet Abelson as WCCTAC's even-year representative to CCTA. She will serve alongside representative, Tom Butt. The two will serve as each other's alternate for the CCTA APC and Planning Committees. Cecilia Valdez will remain the CCTA alternate representative. She will attend Commission and Committee meetings if Commissioners Butt and</li> </ol>
Contra Costa County	Abelson are both unavailable.
AC Transit	<ol> <li>Elected Cecilia Valdez (San Pablo) as the WCCTAC Chair and Chris Kelly (Hercules) as the WCCTAC Vice Chair. Each will serve until February 1, 2019.</li> </ol>
BART	3. Approved a Charter for the San Pablo Avenue Corridor Project, as requested by the Alameda County Transportation Commission. This is the same Charter recently approved by the Authority.
WestCAT	<ol> <li>Approved a Resolution of Support for a Caltrans Sustainable Transportation Planning Grant. This was a Caltrans requirement for receipt of a \$640,000 award.</li> </ol>
	5. Heard a presentation on the Richmond-San Rafael Bridge Project from Andrew Fremier, the MTC Deputy Director of Operations.

Please let me know if you have any follow-up questions.

Sincerely,

John Nemeth

John Nemeth Executive Director

cc: Tarienne Grover, CCTA; John Cunningham, TRANSPAC; Jamar Stamps, TRANSPLAN; Lisa Bobadilla, SWAT



**ACRONYM LIST.** Below are acronyms frequently utilized in WCCTAC communications.

ABAG: Association of Bay Area Governments ACCMA: Alameda Country Congestion Management Agency (now the ACTC) **ACTC:** Alameda County Transportation Commission (formerly ACCMA) ADA: Americans with Disabilities Act **APC:** Administration and Projects Committee (CCTA) **ATP:** Active Transportation Program BAAQMD: Bay Area Air Quality Management District **BATA:** Bay Area Toll Authority **BCDC:** Bay Conservation and Development Commission **Caltrans:** California Department of Transportation **CCTA:** Contra Costa Transportation Authority **CEQA:** California Environmental Quality Act **CMAs:** Congestion Management Agencies CMAQ: Congestion Management and Air Quality CMIA: Corridor Mobility Improvement Account (Prop 1B bond fund) **CMP:** Congestion Management Program CTP: Contra Costa Countywide Comprehensive Transportation Plan **CSMP:** Corridor System Management Plan **CTC:** California Transportation Commission **CTPL:** Comprehensive Transportation Project List **DEIR:** Draft Environmental Impact Report **EBRPD:** East Bay Regional Park District **EIR:** Environmental Impact Report **EIS:** Environmental Impact Statement **EVP:** Emergency Vehicle Preemption (traffic signals) FHWA: Federal Highway Administration FTA: Federal Transit Administration FY: Fiscal Year HOV: High Occupancy Vehicle Lane **ICM:** Integrated Corridor Mobility ITC or HITC: Hercules Intermodal Transit Center **ITS:** Intelligent Transportations System LOS: Level of Service (traffic) **MOU:** Memorandum of Understanding **MPO:** Metropolitan Planning Organization MTC: Metropolitan Transportation Commission MTSO: Multi-Modal Transportation Service Objective **NEPA:** National Environmental Policy Act

**O&M:** Operations and Maintenance **OBAG:** One Bay Area Grant PAC: Policy Advisory Committee **PBTF-** Pedestrian, Bicycle and Trail Facilities PC: Planning Committee (CCTA) **PDA:** Priority Development Areas **PSR:** Project Study Report (Caltrans) **RHNA:** Regional Housing Needs Allocation (ABAG) **RPTC:** Richmond Parkway Transit Center **RTIP:** Regional Transportation Improvement Program **RTP:** Regional Transportation Plan **RTPC:** Regional Transportation Planning Committee **SCS:** Sustainable Communities Strategy SHPO: State Historic and Preservation Officer **SOV:** Single Occupant Vehicle STA: State Transit Assistance **STARS:** Sustainable Transportation Analysis & Rating System **STIP:** State Transportation Improvement Program **SWAT:** Regional Transportation Planning Committee for Southwest County TAC: Technical Advisory Committee **TCC:** Technical Coordinating Committee (CCTA) **TDA:** Transit Development Act funds **TDM:** Transportation Demand Management TFCA: Transportation Fund for Clean Air **TEP:** Transportation Expenditure Plan **TLC:** Transportation for Livable Communities **TOD:** Transit Oriented Development **TRANSPAC:** Regional Transportation Planning Committee for Central County TRANSPLAN: Regional Transportation Planning Committee for East County **TSP:** Transit Signal Priority (traffic signals and buses) VMT: Vehicle Miles Traveled WCCTAC: West County Costa Transportation Advisory Committee